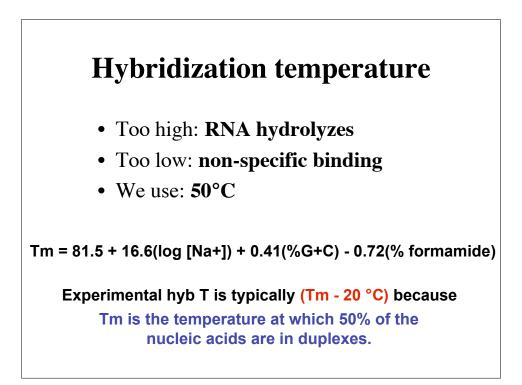


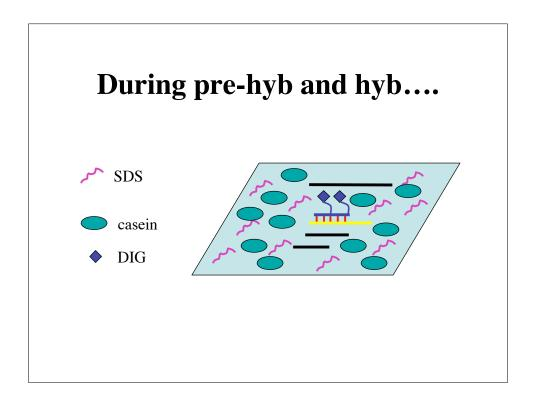
Pre-hyb/hyb buffer

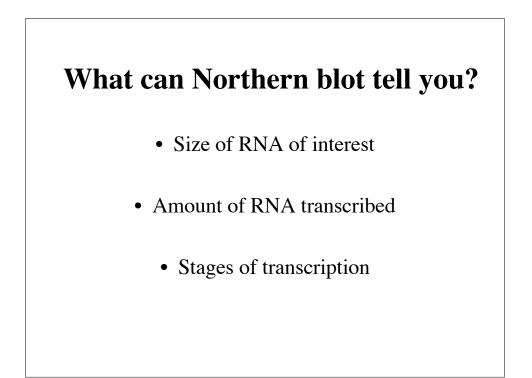
- 2% casein Block non-specific binding
- 7% SDS Neutralize 🕀 charged membrane
- 5X SSC Provide proper ionic strength for hyb
- 50% formamide Allow lower hyb temperature

formamide

- 50mM Na phosphate Buffer







	Northern vs	Western
Gel I)enaturing agarose gel	SDS-PAGE
Transfer	Capillary action	Electroblot
Pre-hyb	Casein + SDS	blotto
Probe	DIG labeled DNA	Specific antibody
Hyb T (°C)	50	4

