Are all APLs created equal?

Background image removed due to copyright considerations.

Background

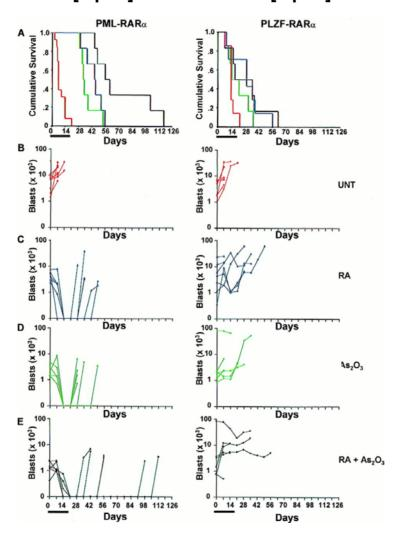
- RARα translocations in acute promyelocytic leukemia (APL)
- Mouse models recapitulate the human phenotype
- Current treatments utilize retinoic acid (RA) to induce differentiation and arsenic trioxide to induce apoptosis
- Human patients have variable response to therapy

Retinoic acid (RA) and As_2O_3 treatment in transgenic models of acute promyelocytic leukemia (APL) unravel the distinct nature of the leukemogenic process induced by the PML-RAR α and PLZF-RAR α oncoproteins

Eduaro M. Rego, Li-Zhen He, Raymond P. Warrell, Jr., Zhu-Gang Wang, and Pier Paolo Pandolfi

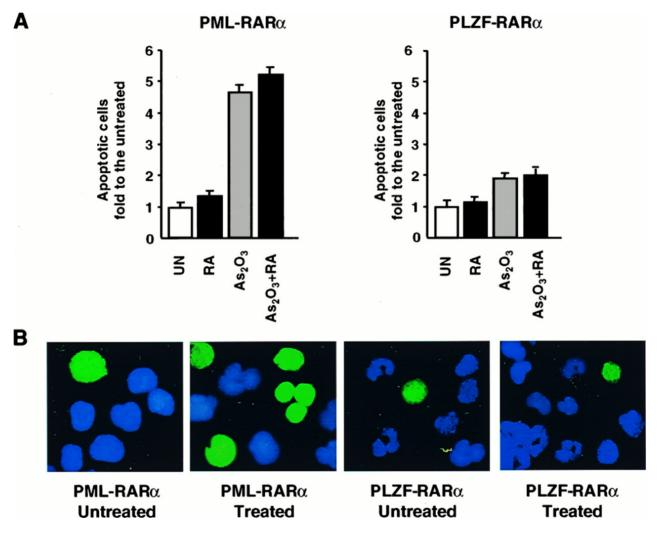
Proc. Natl. Acad. Sci. USA 97, 10173-10178

Fig. 1. Effects of treatment with As2O3, RA, or As2O3 + RA on the survival of leukemic TM PML-RAR[alpha] and PLZF-RAR[alpha]



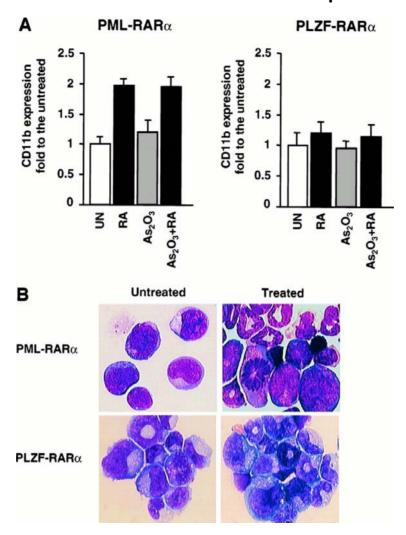
Rego, E. M., et al. "Retinoic Acid (RA) and As2O3 Treatment in Transgenic Models of Acute Promyelocytic Leukemia (APL) Unravel the Distinct Nature of the Leukemogenic Process induced by the PML-RARalpha and PLZF-RARalpha Oncoproteins." *PNAS* 97, no. 18 (August 29, 2000): 10173-8. Copyright 2000 National Academy of Sciences, U.S.A. Used with permission.

Fig. 3. Effects of treatment with As2O3, RA, or As2O3 + RA on the induction of apoptosis in leukemic cells sorted from the liver of transplanted NM



Rego, E. M., et al. "Retinoic Acid (RA) and As2O3 Treatment in Transgenic Models of Acute Promyelocytic Leukemia (APL) Unravel the Distinct Nature of the Leukemogenic Process induced by the PML-RARalpha and PLZF-RARalpha Oncoproteins." *PNAS* 97, no. 18 (August 29, 2000): 10173-8. Copyright 2000 National Academy of Sciences, U.S.A. Used with permission.

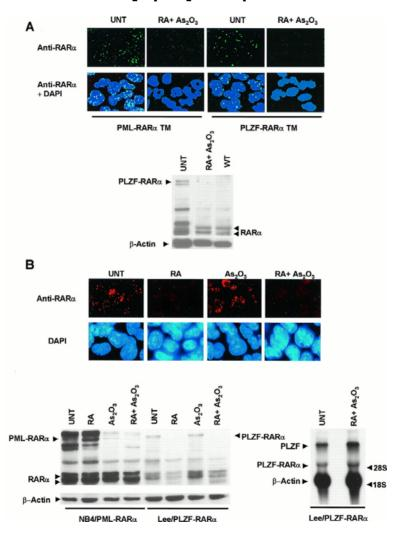
Fig. 4. Effects of treatment with As2O3, RA, or As2O3 + RA on the induction of differentiation in leukemic cells sorted from the liver of transplanted NM



Rego, E. M., et al. "Retinoic Acid (RA) and As2O3 Treatment in Transgenic Models of Acute Promyelocytic Leukemia (APL) Unravel the Distinct Nature of the Leukemogenic Process induced by the PML-RARalpha and PLZF-RARalpha Oncoproteins." *PNAS* 97, no. 18 (August 29, 2000): 10173-8. Copyright 2000 National Academy of Sciences, U.S.A. Used with permission.

Copyright ©2000 by the National Academy of Sciences

Fig. 5. In vivo and in vitro effects of RA or RA + As2O3 treatments on the PML-RAR[alpha] and PLZF-RAR[alpha] oncoproteins



Rego, E. M., et al. "Retinoic Acid (RA) and As2O3 Treatment in Transgenic Models of Acute Promyelocytic Leukemia (APL) Unravel the Distinct Nature of the Leukemogenic Process induced by the PML-RARalpha and PLZF-RARalpha Oncoproteins." *PNAS* 97, no. 18 (August 29, 2000): 10173-8. Copyright 2000 National Academy of Sciences, U.S.A. Used with permission.

Questions remaining:

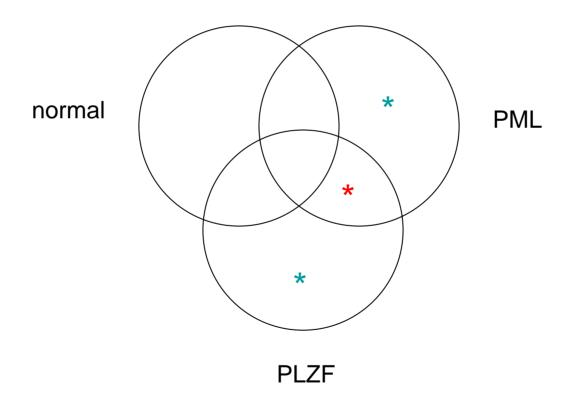
- What are the inherent differences/similarities between PML-RAR α and PLZF-RAR α at the molecular level?
- How/why does PLZF-RARα respond differently to RA?
- Is expression of PLZF-RARα required for tumor maintenance?

What are the inherent differences between PML-RARa and PLZF-RARa at the molecular level?

- Gene expression analysis on random APLs from humans followed by identification of the fusion gene
- Correlate gene expression in PML-RAR α vs. PLZF-RAR α vs. normal myeloid cells

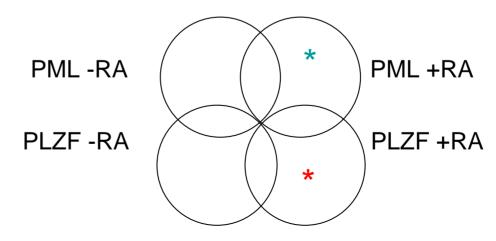
Image removed due to copyright considerations.

Possible results: Common genetic pathways upregulated



How/why does PLZF-RARa respond differently to RA?

- Additional analysis of gene expression profiles generated in previous section.
- New gene expression analysis comparing cultured PML-RAR α ± RA and PLZF-RAR α ± RA.



Possible results: Inhibition of Hox signaling

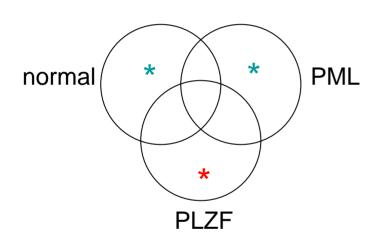


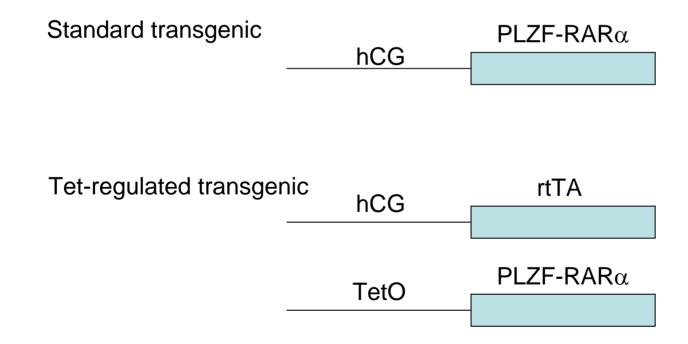
Image removed due to copyright considerations.

^{* :} HoxB3 inhibits differentiation → normal & PML do not express B3

^{* :} HoxD4 promotes differentiation → PLZF does not express D4 or B4

Is expression of PLZF-RARa required for tumor maintenance?

 Tetracycline-regulated transgenic expression



Possible results

Expression of PZLF-RAR α required

Expression of PZLF-RAR α not required

