## The Circulation of the Atmosphere and Oceans

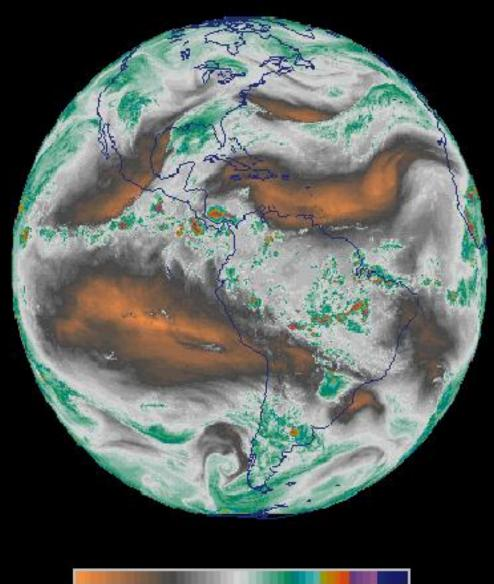
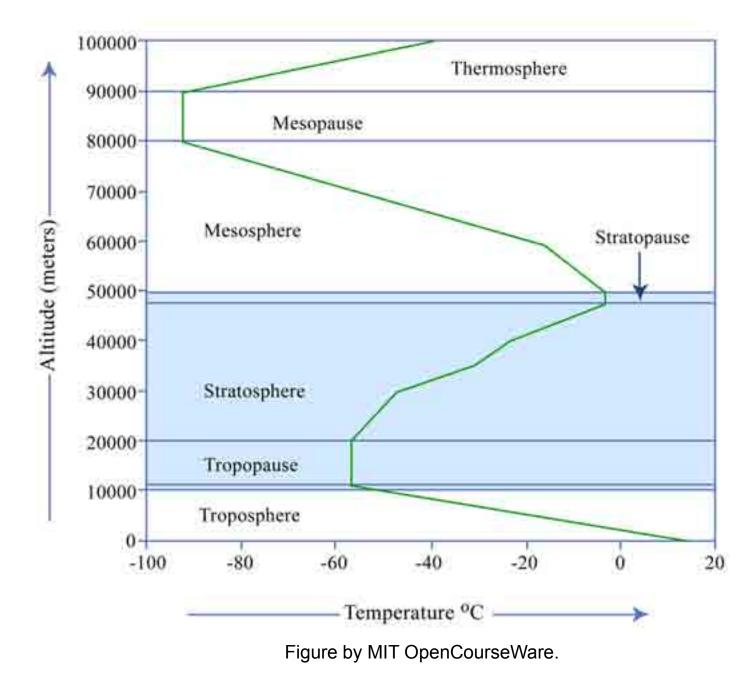


Image courtesy of NOAA.



# The Real World Environment Varies in All Three Spatial Dimensions and Time

Please see Figure 1.5 in the book Hartmann, Dennis L. 1994. *Global physical climatology*. San Diego: Academic Press. ISBN: 9780123285300.

## Seasonal variation of solar radiation

This image has been removed due to copyright restrictions.

Please see Figure 2.6 in the book Hartmann, Dennis L. 1994. *Global physical climatology*. San Diego: Academic Press. ISBN: 9780123285300.

Please see Figure 2.7 in the book Hartmann, Dennis L. 1994. *Global physical climatology*. San Diego: Academic Press. ISBN: 9780123285300.

# Sea Surface Temperature

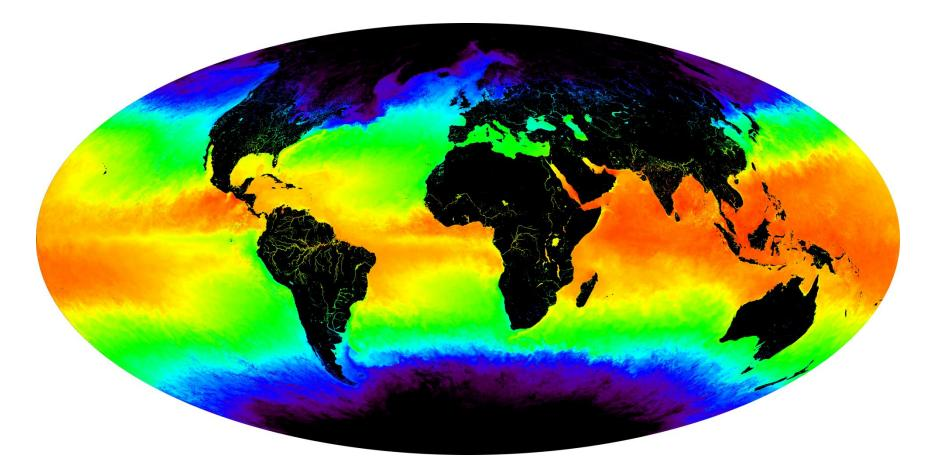


Image courtesy of NASA.

Please see Figure 1.6 in the book Hartmann, Dennis L. 1994. *Global physical climatology*. San Diego: Academic Press. ISBN: 9780123285300.

Please see Figure 1.7 in the book Hartmann, Dennis L. 1994. *Global physical climatology*. San Diego: Academic Press. ISBN: 9780123285300.

# Global average surface albedo

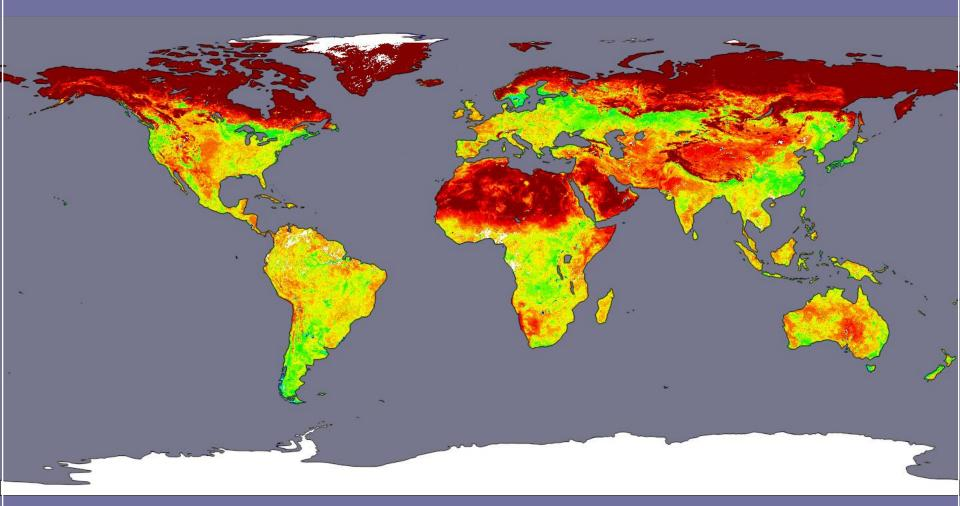


Image courtesy of NASA.

## Inhomogeneity of Water Vapor

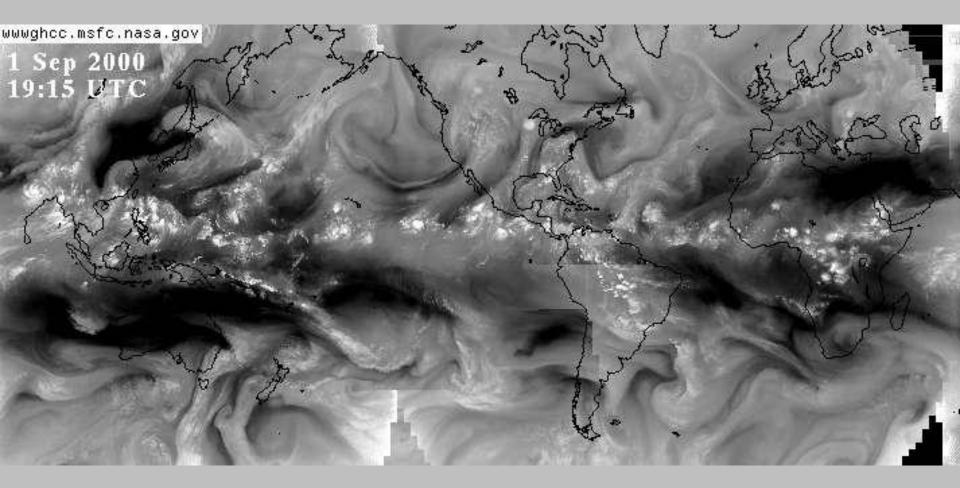




Image courtesy of NASA.






#### Image courtesy of NOAA.

# **Effects of Clouds on Radiative Transfer**

- Responsible for much of Earth's albedo
- Important greenhouse effect from longwave absorption and re-emission



### **Annual Average Cloud Fractional Area**

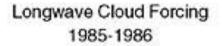
This image has been removed due to copyright restrictions.

Please see Figure 3.21 (a) in the book Hartmann, Dennis L. 1994. *Global physical climatology*. San Diego: Academic Press. ISBN: 9780123285300.

Please see Figure 3.21 (b) in the book Hartmann, Dennis L. 1994. *Global physical climatology*. San Diego: Academic Press. ISBN: 9780123285300.

Please see Figure 3.21 (c) in the book Hartmann, Dennis L. 1994. *Global physical climatology*. San Diego: Academic Press. ISBN: 9780123285300.

## **Observed cloud effects on radiation**



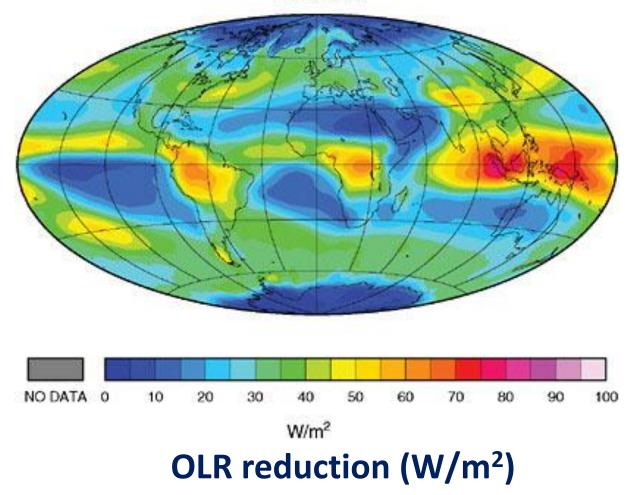
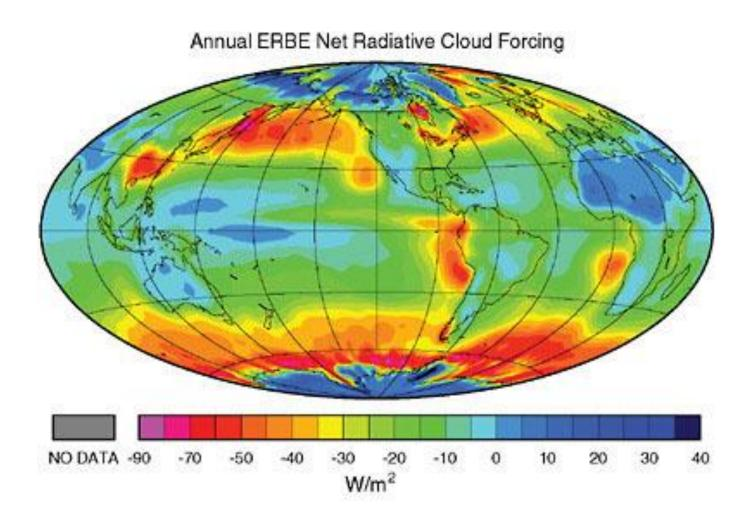


Image courtesy of Dennis Hartmann and Marc Michelsen. Used with permission.

Please see Figure 3.22 (b) in the book Hartmann, Dennis L. 1994. *Global physical climatology*. San Diego: Academic Press. ISBN: 9780123285300.

#### Change in shortwave radiation (W/m<sup>2</sup>)



#### Increase in net radiation (W/m<sup>2</sup>)

Image courtesy of Dennis Hartmann and Marc Michelsen. Used with permission.

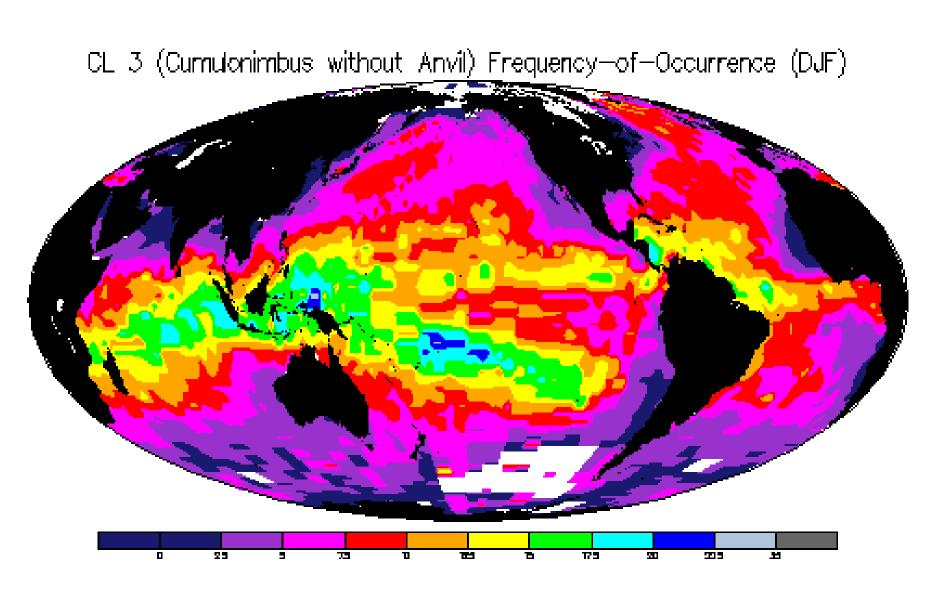
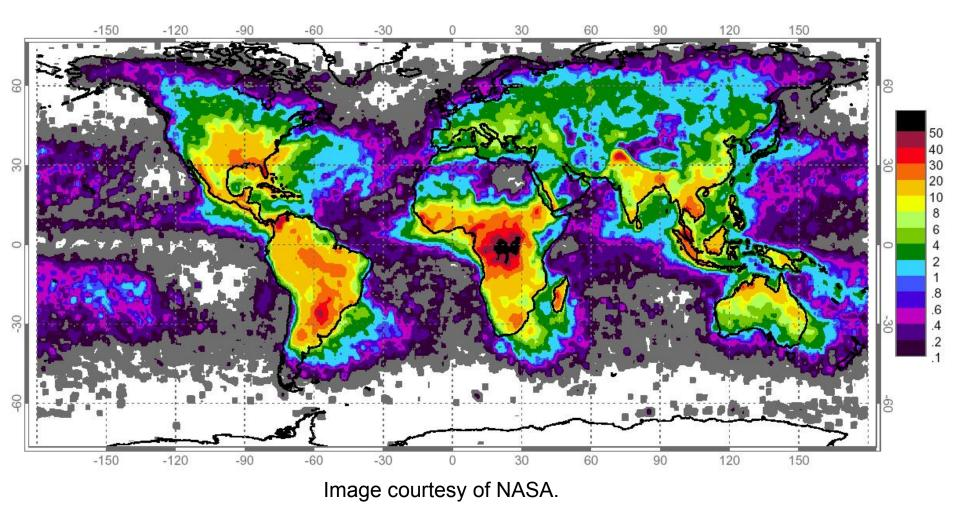


Image courtesy of Joel Norris. Used with permission.

# Annual Average Lightning Frequency (from Space)



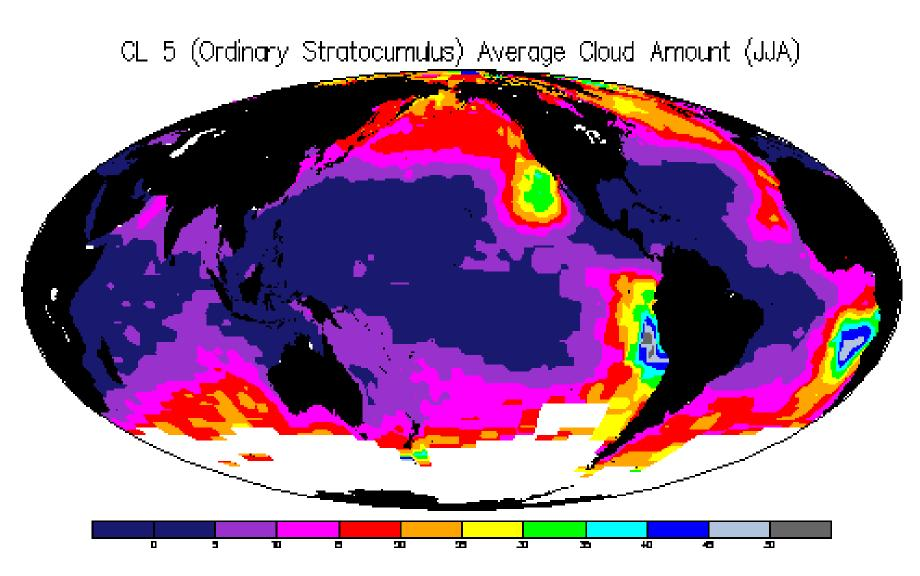



Image courtesy of Joel Norris. Used with permission.




Stratocumuli off Angola and Namibia



### Stratocumuli off Baja California

Image courtesy of NASA.



## Ship tracks off California

Image courtesy of NASA.

# Total Albedo

This image has been removed due to copyright restrictions.

Please see Figure 2.9 in the book Hartmann, Dennis L. 1994. *Global physical climatology*. San Diego: Academic Press. ISBN: 9780123285300.

# Outgoing Longwave Radiation

This image has been removed due to copyright restrictions.

Please see Figure 2.10 in the book Hartmann, Dennis L. 1994. *Global physical climatology*. San Diego: Academic Press. ISBN: 9780123285300.

# Net Incoming Radiation

This image has been removed due to copyright restrictions.

Please see Figure 2.11 in the book Hartmann, Dennis L. 1994. *Global physical climatology*. San Diego: Academic Press. ISBN: 9780123285300.

## Lateral Heat Transport by Atmosphere and Oceans

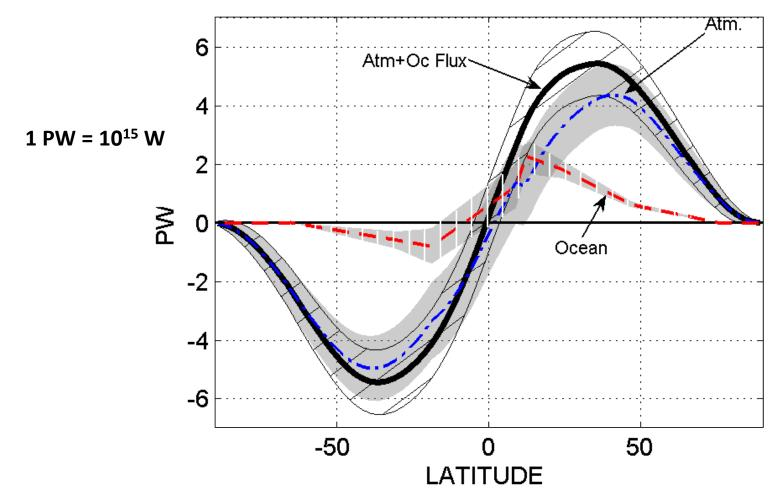


Image courtesy of Carl Wunsch. Used with permission.

MIT OpenCourseWare http://ocw.mit.edu

12.340 Global Warming Science Spring 2012

For information about citing these materials or our Terms of Use, visit: http://ocw.mit.edu/terms.