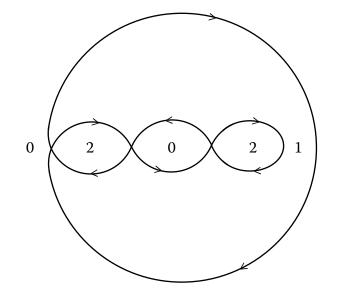
Recitation 10: Nyquist Stability Prof. Joel L. Dawson

Today's theme is going to be examples of using the Nyquist Stability Criterion. We're going to be counting encirclements of the "-1/k" point.

But first, we must be precise about how we count encirclements.

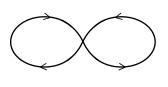
EXAMPLE 1:

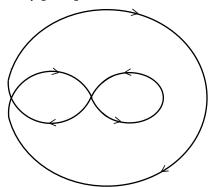


Problem: In each region, how many positive (clockwise) encirclements are there? The numbers in the regions are the answers. Notice that when counting encirclements, we are free to split the contour into any convenient number of continuous circles or loops.

CLASS EXERCISE

Label the number of clockwise encirclements in the Nyquist plots below:



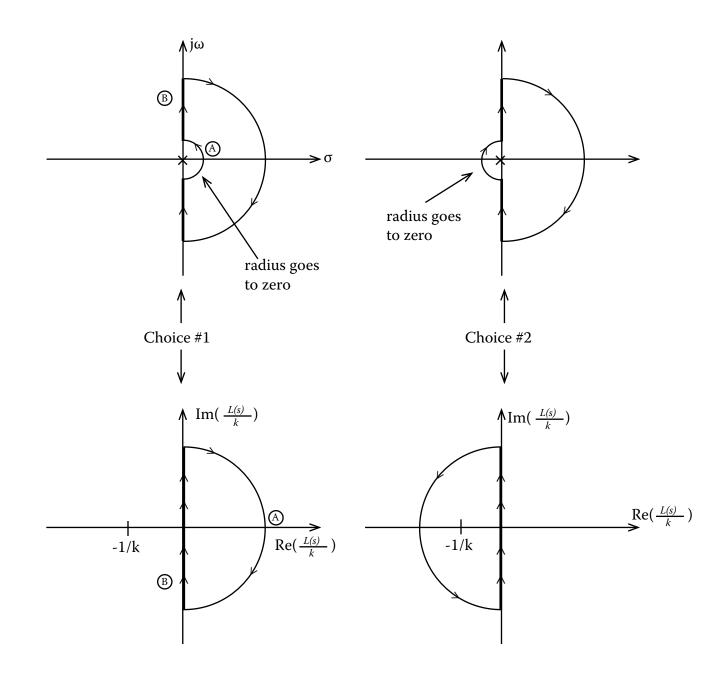


Cite as: Joel Dawson, course materials for 6.302 Feedback Systems, Spring 2007. MIT OpenCourseWare (http://ocw.mit.edu/), Massachusetts Institute of Technology. Downloaded on [DD Month YYYY]. **6.302 Feedback Systems** Recitation 10: Nyquist Stability Prof. Joel L. Dawson

Now there is only one more difficulty to resolve: what to do with singularities on the $j\omega$ axis?

$$\frac{L(s)}{k} = \frac{1}{s}$$

We actually have two choices:

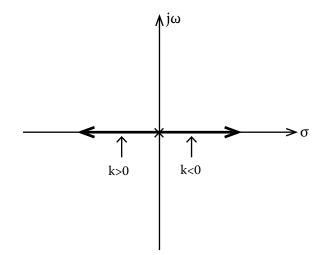


Recitation 10: Nyquist Stability Prof. Joel L. Dawson

Let's do the accounting for the two cases. Remember that we're calculating Z = N + P, and we want Z = 0 if the system is to be stable.

	Range of k	Р	Ν	Ζ	Stable?
Choice #1	$-\infty < k < 0$	0	1	1	NO
	$0 < k < \infty$	0	0	0	YES
Choice #2	$-\infty < k < 0$	1	0	1	NO
	0 < k < ∞	1	-1	0	YES

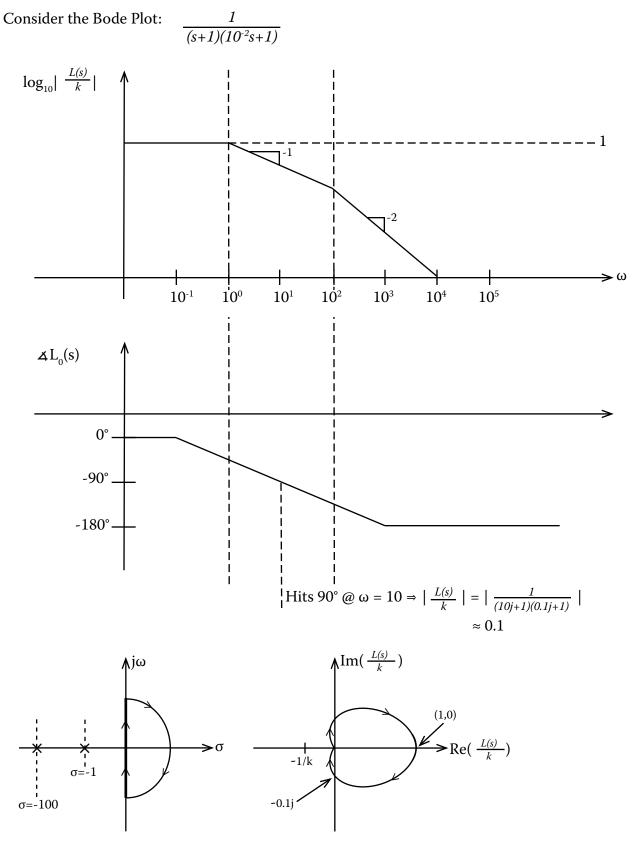
Either choice gives you the right answer! And both choices give agreement with root locus:



We have all of the basic tools now...we can proceed now to even more complex examples. There's one more trick that can help you, which is that bode plots can be a tremendous help in drawing complicated Nyquist contours.

EXAMPLE:
$$\frac{L(s)}{k} = \frac{1}{(s+1)(10^{-2}s+1)}$$

Recitation 10: Nyquist Stability Prof. Joel L. Dawson



Page 4

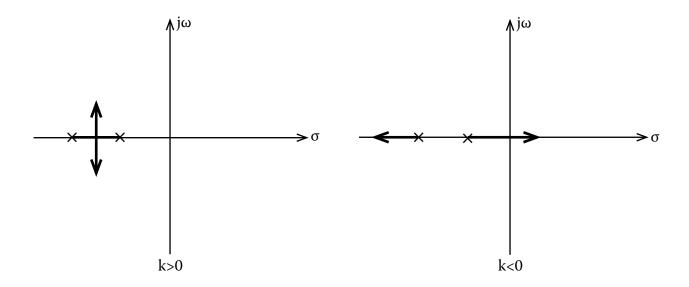
Cite as: Joel Dawson, course materials for 6.302 Feedback Systems, Spring 2007. MIT OpenCourseWare (http://ocw.mit.edu/), Massachusetts Institute of Technology. Downloaded on [DD Month YYYY].

Recitation 10: Nyquist Stability Prof. Joel L. Dawson

We can now do the normal accounting:

Range of k	Р	Ν	Ζ	Stable?
-∞ < k < -1	0	1	1	NO
-1 < k < 0	0	0	0	YES
0 < k < ∞	0	0	0	YES

And check our results with root locus:



And now an impressive example, just in case you thought EXAMPLE 1 was some kind of joke...!

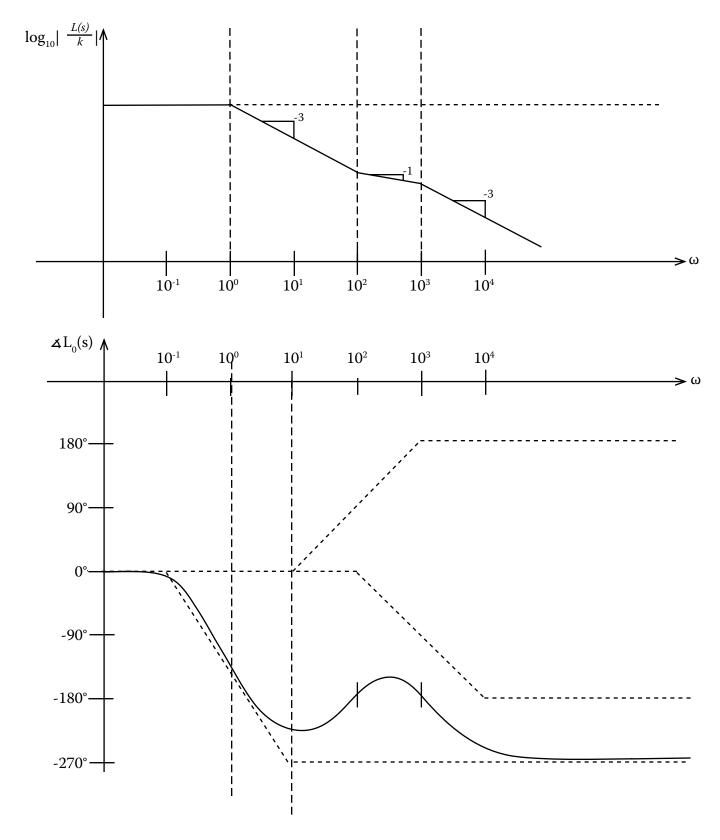
$$\frac{L(s)}{k} = \frac{(10^{-2}s+1)^2}{(s+1)^3(10^{-3}s+1)^2}$$

Begin by doing a Bode Plot \Rightarrow

Page 5

6.302 Feedback Systems Recitation 10: Nyquist Stability

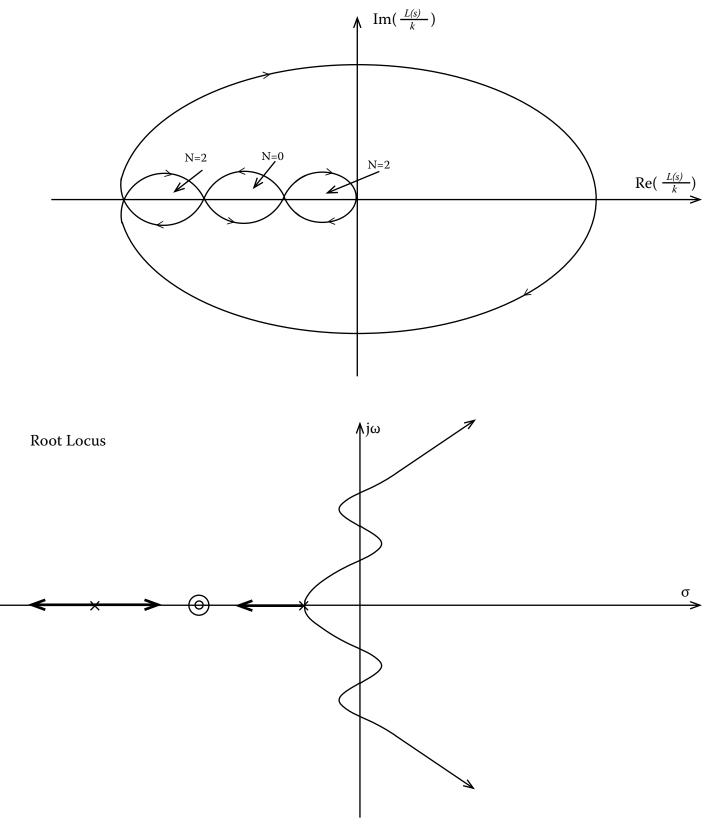
Prof. Joel L. Dawson



Page 6

6.302 Feedback Systems Recitation 10: Nyquist Stability

Prof. Joel L. Dawson



Cite as: Joel Dawson, course materials for 6.302 Feedback Systems, Spring 2007. MIT OpenCourseWare (http://ocw.mit.edu/), Massachusetts Institute of Technology. Downloaded on [DD Month YYYY]. This is a PRIME EXAMPLE of a conditionally stable system.

Now look back at the Bode Plot, and observe where the phase crossings of 180° are taking place. The "bubble" on the Nyquist plot where N = 0 is located at around $1/k = 10^{-6.5}$.

Let $k=10^{6.5}$ then, and return to the Bode Plot. You'll discover that the first time the phase hits 180°, the magnitude of the loop transmission is <u>greater than unity</u>!! But for this value of k, the Nyquist Criterion says the system is stable.

Nyquist is right...we can't trust our intuition in this case.