# Lecture 4: 09.16.05 Temperature, heat, and entropy

# 

Reading: Engel and Reid: 1.3, 2.4, 3.2

```
ANNOUNCEMENTS:

PSI DUE TUESDAY S AM (8-425) OR TURN IN

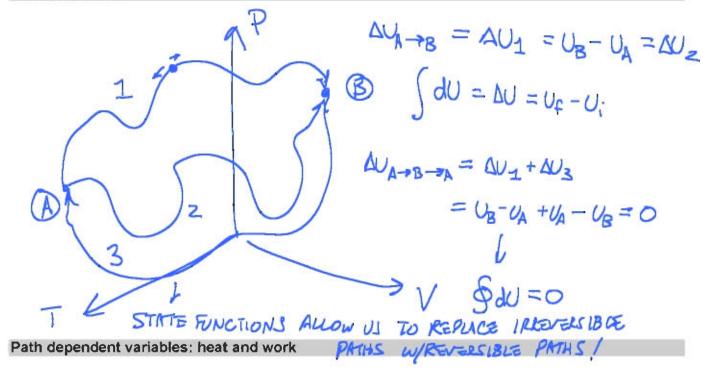
DURING RECITATION

WEDNESDAY: CLASS WILL END EARLY (2:30 PM)

[MONDAY NO CLASS...]
```

#### Last time

#### State functions

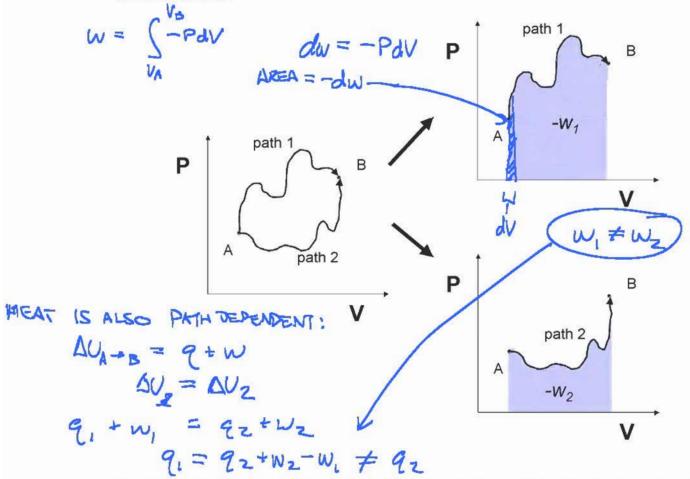


• Work and heat are not state functions; they are path dependent- what does this mean? In most physical situations, we are concerned with a quantity of heat or work transferred into or out of a material, which causes a change from one state of the material to another. Path dependence implies that the amount of work or heat needed to make the change depends on how the process was performed, not just what state the material started in and ended in.

# A simple example: path dependence of P-V work<sup>1</sup>

• If mechanical work is performed on a material by placing it under pressure extremely slowly- such that none of the work is converted to heat (e.g. due to friction) and the system is in equilibrium at each moment, then the work performed is given by:

 Suppose I have a block of material that I put under various conditions, varying the pressure the material is under and it's volume. I do this to change from a state A (P<sub>1</sub>, V<sub>1</sub>) to state B (P<sub>2</sub>, V<sub>2</sub>) by two different paths, as illustrated below:



Since I performed this work extremely slowly (without waste of any of the work as heat), we can calculate
the total work for each path by integrating:

$$w_1 = \int_{path1} -PdV$$

We can clearly see from the graphical representation that the work done along path 1 will be significantly
different from that along path 2: the total work is path dependent.

# defining temperature

Can you define temperature? YOU DO YOU KNOW WHEN A MMERIAL HAS AN ELEVATED TEMPERATURE?

PHYSICAL SENSATION OF CHOWESS!

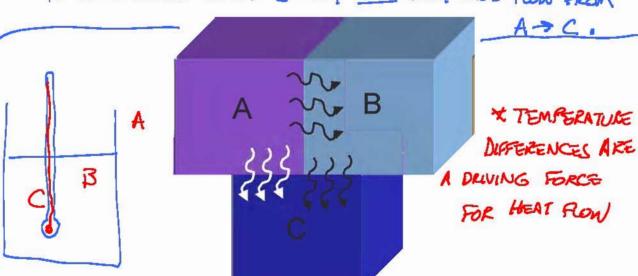
# HEAT TA EVERGH

#### The zeroth law of thermodynamics

In the first lecture, we introduced the concept that thermodynamics is 'ruled' by 4 empirical laws, and now we'll discuss another of these, called the zeroth law- which will help us to define temperature:

· Zeroth law: IF 3 SYSTEMS ARE IN THERMAL CONTACT (THEY CAN EXCHANGE HEAT), AND IF HEAT FLOWS FROM A > B, AND

IF HEAT FLOWS FROM B = C, THEN HEAT WILL FLOW FROM



- The temperature is defined as that which is equal when heat ceases to flow between these samples.
- Last time, we saw that entropy changes are related to heat transfer in reversible processes. The first law for a reversible process is:

MATHEMATICAL DEFINITION '

dU = đq + đw LU = Tas -Pav

STATE FUNCTION: U = U(S,V)

MATHEMATICAL PROP OF SINCE

Lecture 4 - Temperature, heat, and entropy 9/15/05

4 of 12

 For a process where no work is performed (isochoric process), dU = TdS. This gives us another way to define temperature:

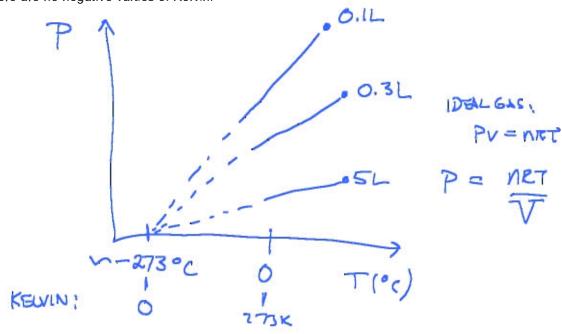
$$T = \begin{pmatrix} 2U \\ S \end{pmatrix}_{No \text{ wark}} = \begin{pmatrix} 3U \\ S \end{pmatrix}_{No \text{ wark}}$$

# The absolute temperature scale

- All thermodynamic calculations use the absolute temperature scale, measured in units of Kelvin (no degree symbol!)
- The Celsius scale with which we are most familiar in everyday life was derived by defining the
  temperature at which water freezes as 0 degrees. Last time, we introduced the absolute (Kelvin)
  temperature scale in defining the units of entropy- a scale with a zero point and no possibility of a lower
  temperature- without much discussion of where it comes from.
  - The Celsius and Kelvin scales are related by:

$$X^{\circ}C = X + 273.15K$$

- The value of 273.15K in the conversion comes from a historical convention: that the triple point of water-the unique temperature where liquid, ice, and vapor are in equilibrium with one another, would be defined as 273.16K (the triple point is also 0.01°C, hence the relationship given).
- The thermodynamic temperature scale is called absolute temperature because it has an 'absolute' zero. There are no negative values of Kelvin.




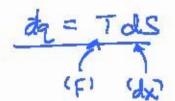
## Consequences of the relation between temperature, heat, and entropy: heat capacity

#### The difference between heat and temperature

- Why do we need to define the property of temperature independently of heat? Why doesn't the temperature of a material simply quantify the amount of heat transferred to it?
  - Looking again at the reversible process definition of entropy:

Per Prosiss






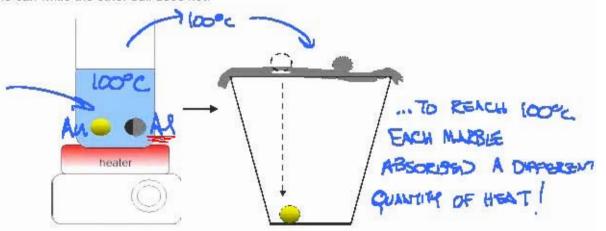


 Temperature may be thought of as a thermodynamic force, and entropy its conjugate displacement (that aspect of the system that responds to the force) when no mechanical work is being performed by the system.

#### Defining heat capacity

The following experiment can be done: Consider two roughly marble-sized balls of equal mass, one made
of gold and one made of aluminum, both heated to a uniform temperature of 100° C. The two balls are
placed on a strip of wax suspended over an open can. The Au ball melts through the strip of wax and
falls into the can while the other ball does not.

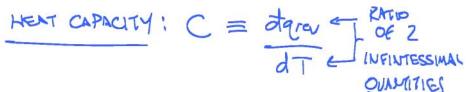




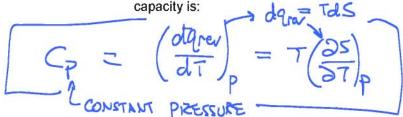
Why would two metals heated to the same temperature have a different ability to melt the wax strip? The answer lies in the equation above relating temperature and heat, which indicates that two metals at the same temperature have not necessarily received the same amount of energysince the amount of heat transferred into the balls is equal to the product of their temperature and their entropy change dS. This is another outcome of the link between temperature, heat, and entropy.

- Physically, it is due to differences in composition, structure, and bonding between atoms and molecules in different materials. We measure this difference in responses to heat transfer by the thermodynamic property heat capacity.
- Heat capacities are defined depending on the type of process a system is exposed to: constant-pressure or constant volume.

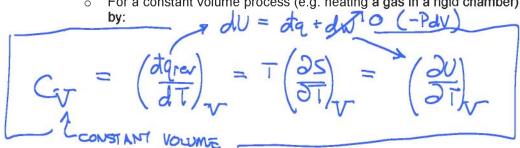




In a constant pressure process (e.g. heating a bar in a beaker on the lab bench), the heat capacity is:



o For a constant volume process (e.g. heating a gas in a rigid chamber), the heat capacity is given

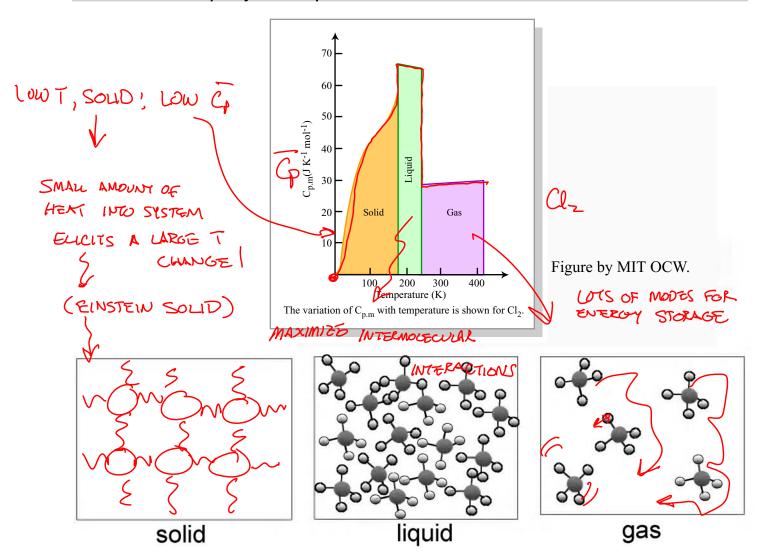


- What do the equations tell us? A material with a low heat capacity will experience a large temperature change (dT) for a small transfer of heat (dq). A material with a large entropy at a given temperature will also have a high heat capacity.
  - Heat capacity measures the ability of a material to store energy transferred as heat:
     Recalling our 'physical' notion of entropy as a measure of the degrees of freedom available to the molecules in the material, this implies that materials with more molecular degrees of freedom (ability for molecules to translate, vibrate, rotate, etc.) have higher heat capacities.
- UNITS: Experimental heat capacities are often given in units of J/mole•K (molar heat capacity) or J/g•K (the latter are called specific heat capacities or specific heats).

$$C_p = \left(\frac{J_q}{aT}\right)_p = \frac{J}{CTEMPJ} = \frac{J}{K}$$

NOLAR HENT RAPACITY!  $C_p = \frac{J}{C} = \frac{J}{Nole\cdot K}$ 

### Behavior of heat capacity with temperature



(Harmonic oscillator model: Chabay<sup>3</sup>)

Constant Pressure Heat Capacity of some materials at T = 298K at 1 atm pressure<sup>4</sup>

	Material	State of aggregation	$\overline{C}_{\scriptscriptstyle P}$ (J/mole $ullet$ K)	C <sub>p</sub> (J/ g∙K)
	Pyrex (silicate)	Solid	0.836	
	C (diamond)	Solid	6.23	0.519
	Fe	Solid	8.44	0.444
	C (graphite)	Solid	8.57 <sup>5</sup>	0.713
	<b>&gt;</b> Al	Solid	24.3	0.899
	Au	Solid	25.4	0.129
	N <sub>2</sub> (g)	Gas	29.12 <sup>6</sup>	1.04
	N2	Gas	29.28	
	O <sub>2</sub> 7	Gas	29.33	0.916
	$CO_2(g)$	Gas	29.33 <sup>6</sup>	0.667
	H <sub>2</sub> O (g) (unstable at 298K)	Gas	<b>→</b> 33.57 <sup>6</sup>	1.865
	H <sub>2</sub> O (s- ice- unstable at 298	() Solid	<b>37.66</b>	2.092
	$H_2O$ (I)	Liquid	75.31	4.184
	CH <sub>2</sub> OH (ethyl alcohol)	Liquid	112.9	3.64

CH <sub>3</sub> -(CH <sub>2</sub> ) <sub>5</sub> -CH <sub>3</sub> (	n-heptane)	Liquid	224.6	

 Heat capacities can be very different between materials with similar bonding (e.g. two metals Au and Fe), materials with the same atomic constituents but different atomic arrangements (e.g. diamond and graphite), and between the same material in different states of aggregation (e.g. liquid water vs. ice).

Figure removed for copyright reasons.

See "3D Diamond" link at http://www.tg.rim.or.jp/~kanai/chemistry/index-e.shtml

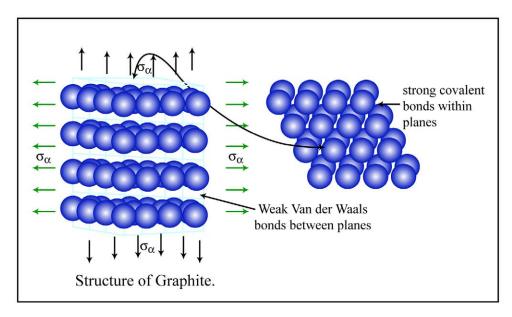


Figure by MIT OCW.

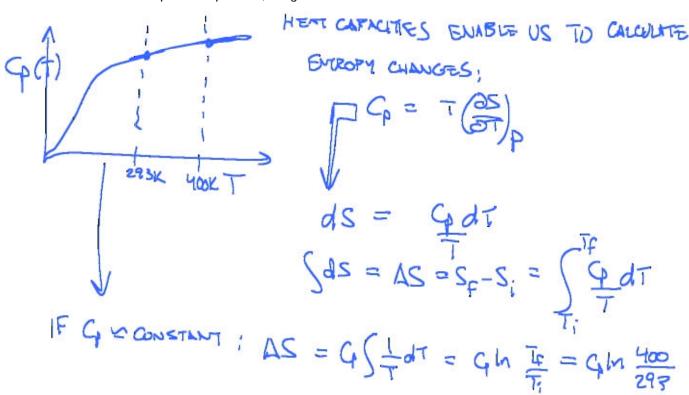
#### Calculations with heat capacities

Knowledge of heat capacities allows us to perform calculations of internal energy and entropy from simple
experimental measurements. Given either a value for the heat capacity (assumed constant over the
temperature range of interest) or an empirical formula for the dependence of the heat capacity with
temperature, we can directly compute absolute entropies.

#### The Third Law and calculation of absolute entropies

 The third law, like the other laws of thermodynamics, is derived from empirical observations made by scientists studying the behavior of thermodynamic systems. The third law derived from experiments looking at the behavior of heat capacities and entropy at lower and lower temperatures. One statement of the third law is:

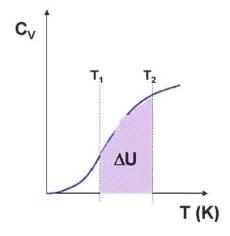
 We can make use of the defined zero-point of entropy (and heat capacities) to calculate absolute entropies; For example, if we change the temperature of an aluminum sample from T=293K to T=400K by a constant pressure process, we get;



... Note that because the heat capacity approaches 0 at 0K, it would be unwise to assume C<sub>P</sub> is a constant when integrating starting at T=0K.

#### Calculation of internal energy changes

We've so far only been able to calculate changes in internal energy for ideal gases using the first law
combined with the ideal gas law. The heat capacity gives us a means to determine changes in internal
energy for arbitrary materials if we know the dependence of the heat capacity on temperature. For a
constant volume process:



#### References

- 1. Denbigh, K. The Principles of Chemical Equilibrium (Cambridge University Press, New York, 1997).
- 2. Carter, W. C. (2002).
- 3. Chabay, R. & Sherwood, B. Matter & Interactions.
- 4. Dill, K. & Bromberg, S. Molecular Driving Forces (New York, 2003).
- 5. Gaskell, D. R. Introduction to Metallurgical Thermodynamics (Hemisphere, New York, 1981).
- 6. Lupis, C. H. P. Chemical Thermodynamics of Materials (Prentice-Hall, New York, 1983).