

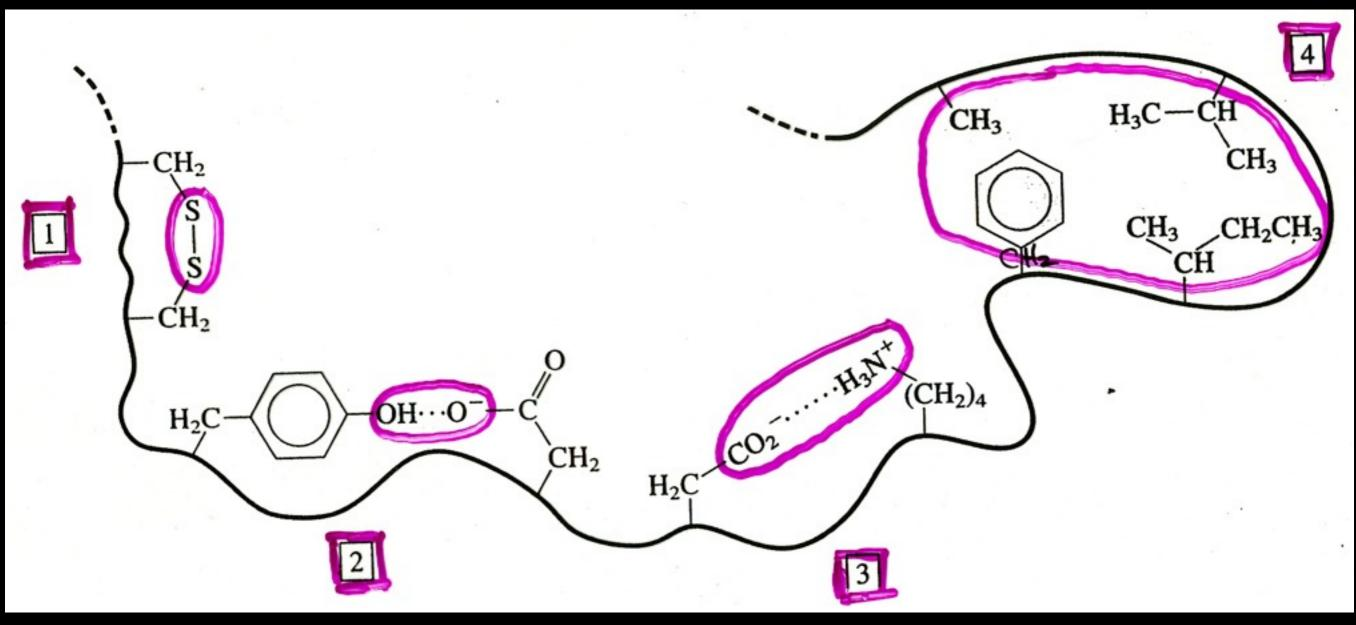
Lecture 32 December 2, 2009

Biochemistry: Lipids, Nucleic Acids, & DNA

Film still image of Cyd Charisse removed due to copyright restrictions.

from Silk Stockings (1957) Cyd Charisse as Ninotchka Yoschenko Fred Astaire as Steve Canfield

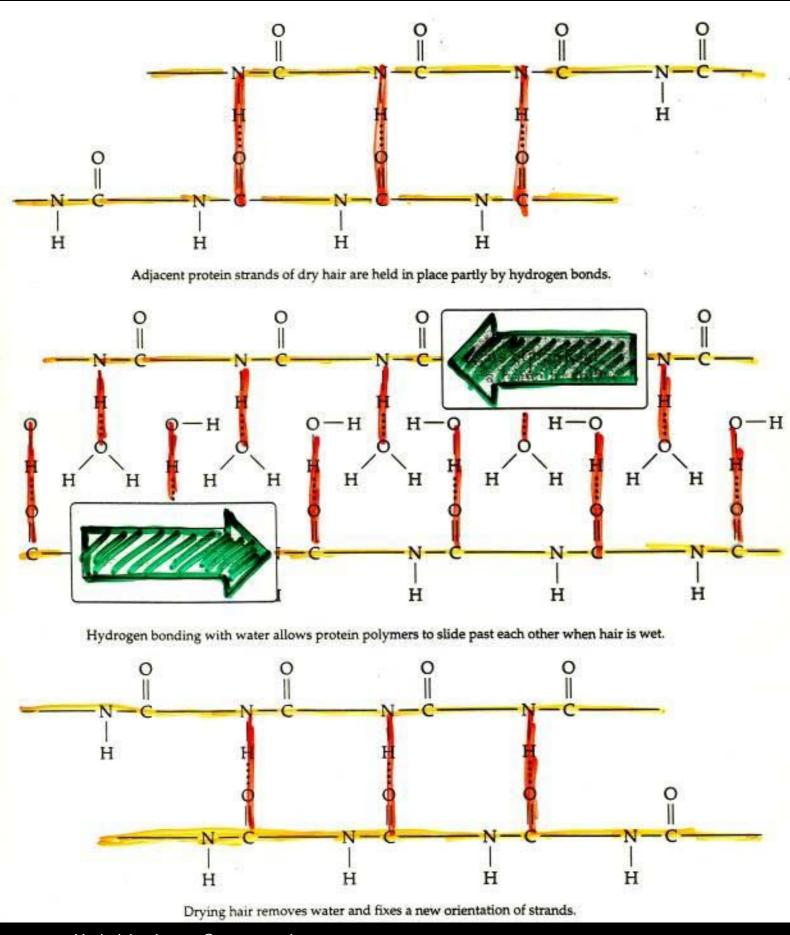
tertiary structure of proteins



Underlying image © source unknown. All rights reserved. This content is excluded from our Creative Commons license. For more information, see http://ocw.mit.edu/fairuse.

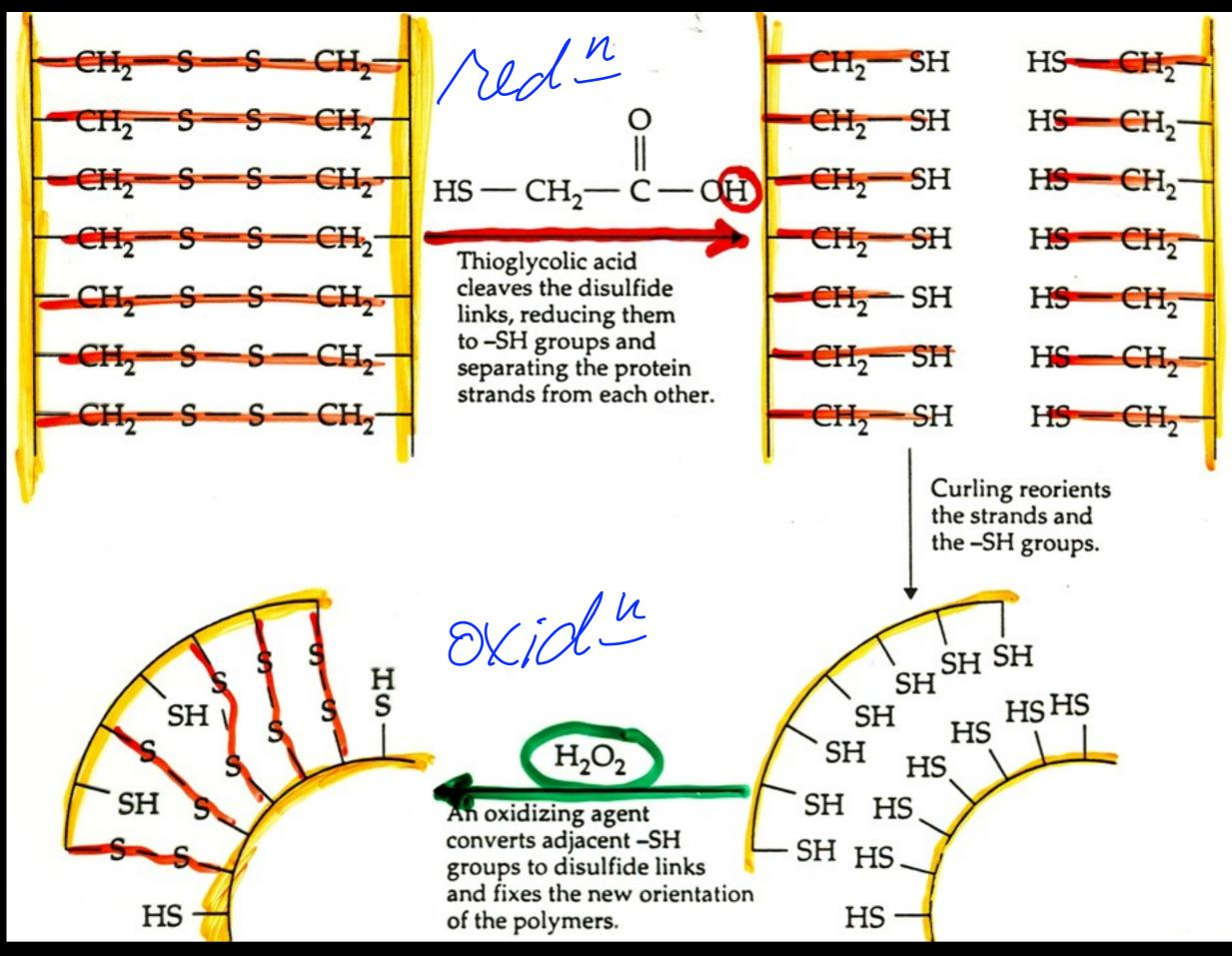


Photo courtesy of Adam_d on Flickr.



Water as plasticizer

Underlying image © source unknown. All rights reserved. This content is excluded from our Creative Commons license. For more information, see http://ocw.mit.edu/fairuse.



Underlying image © source unknown. All rights reserved. This content is excluded from our Creative Commons license. For more information, see http://ocw.mit.edu/fairuse.

Palmitic acid

CH₂OH

¢нон

ĊH₂OH Glycerol CHOC(CH₂)₁₄CH₃

CH₂QC(CH₂)₁₄CH₃

CH₂OC(CH₂)₁₄CH₃ Glyceryl tripalmitate Tripalmitin (a simple triglyceride; a fat) $CH_{2}OC(CH_{2})_{7}CH = CH(CH_{2})_{7}CH_{3}$ $CHOC(CH_{2})_{7}CH = CH(CH_{2})_{7}CH_{3}$ O $CH_{2}OC(CH_{2})_{7}CH = CH(CH_{2})_{7}CH_{3}$

Glyceryl trioleate Triolein (a simple triglyceride; an oil)

- O - bridge ester

Underlying image © source unknown. All rights reserved. This content is excluded from our Creative Commons license. For more information, see http://ocw.mit.edu/fairuse.

$CH_3(CH_2)_{14}CO_2CH_2$ $CH_3(CH_2)_{14}CO_2CH$ phosphodiester linkage

 \checkmark

phospholipid

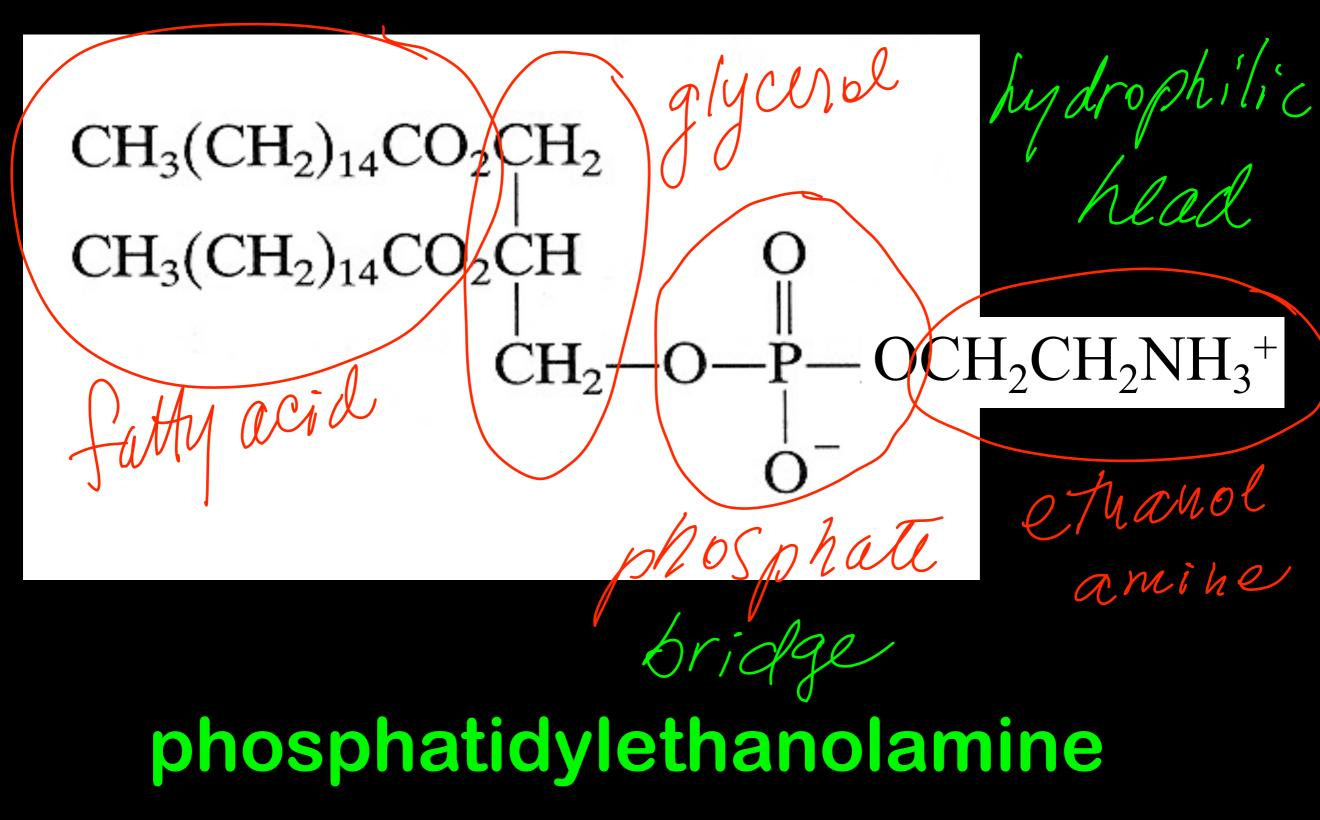
 $CH_3(CH_2)_{14}CO_2CH_2$ $CH_3(CH_2)_{14}CO_2CH$ -P-X CH_2

phospholipid

$\begin{array}{c} CH_{3}(CH_{2})_{14}CO_{2}CH_{2} \\ CH_{3}(CH_{2})_{14}CO_{2}CH \\ | \\ CH_{2}-O-P \\ O^{-} \\ O^{-} \end{array} OCH_{2}CH_{2}NH_{3}^{+}$

phosphatide phosphatidylethanolamine

Twin hydrophobic tails



Twin hydrophobic tails

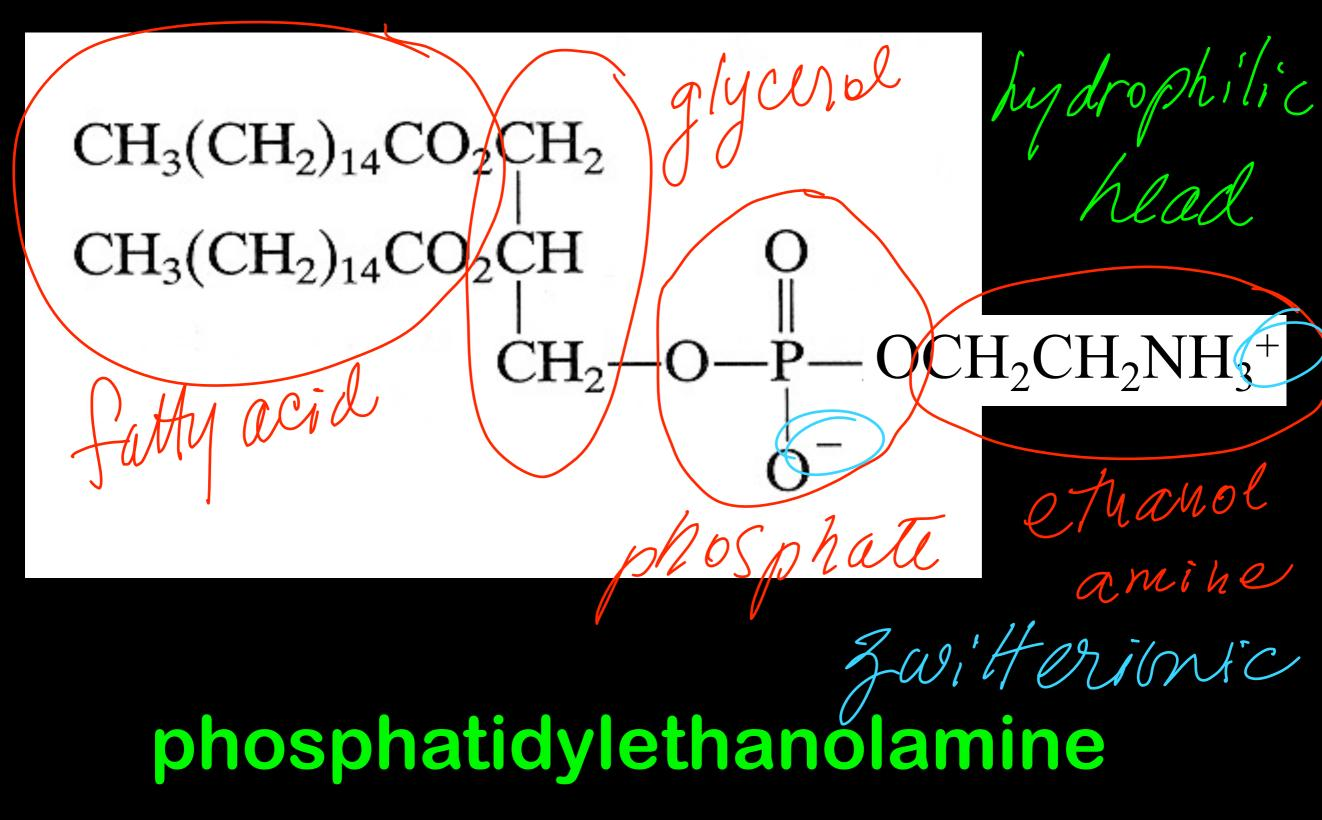


Image removed due to copyright restrictions. See diagram of lipid bilayer, Fig. 19.1 in Bruice, P. *Essential Organic Chemistry*. 2nd edition. Pearson/Prentice Hall, 2010.

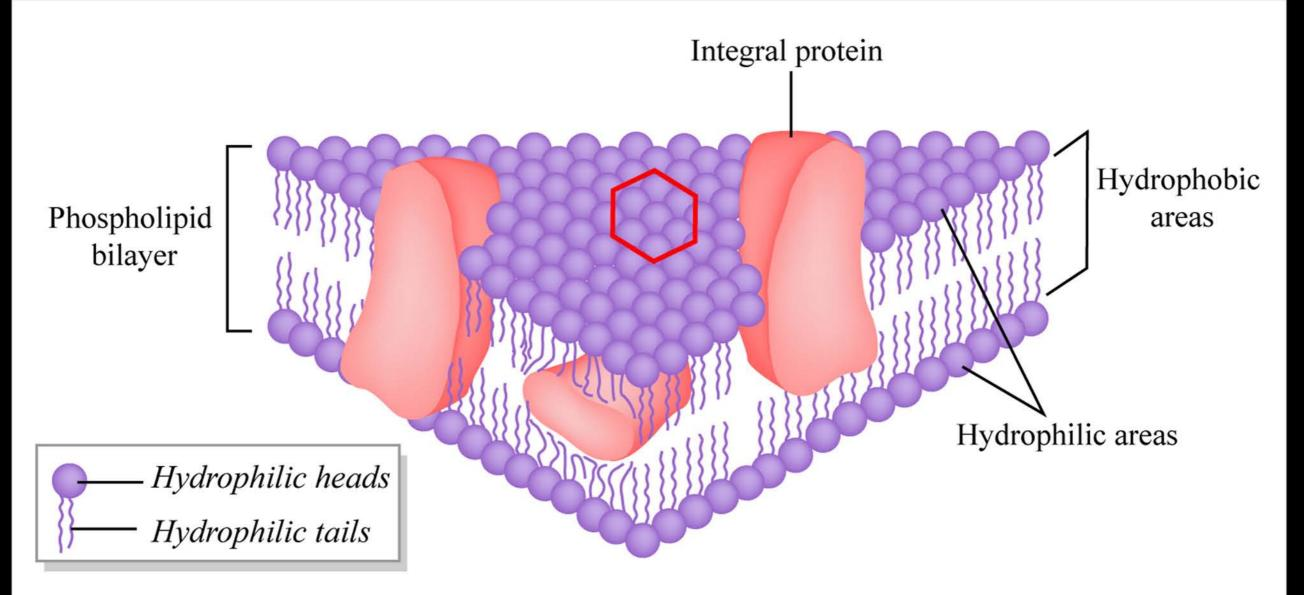
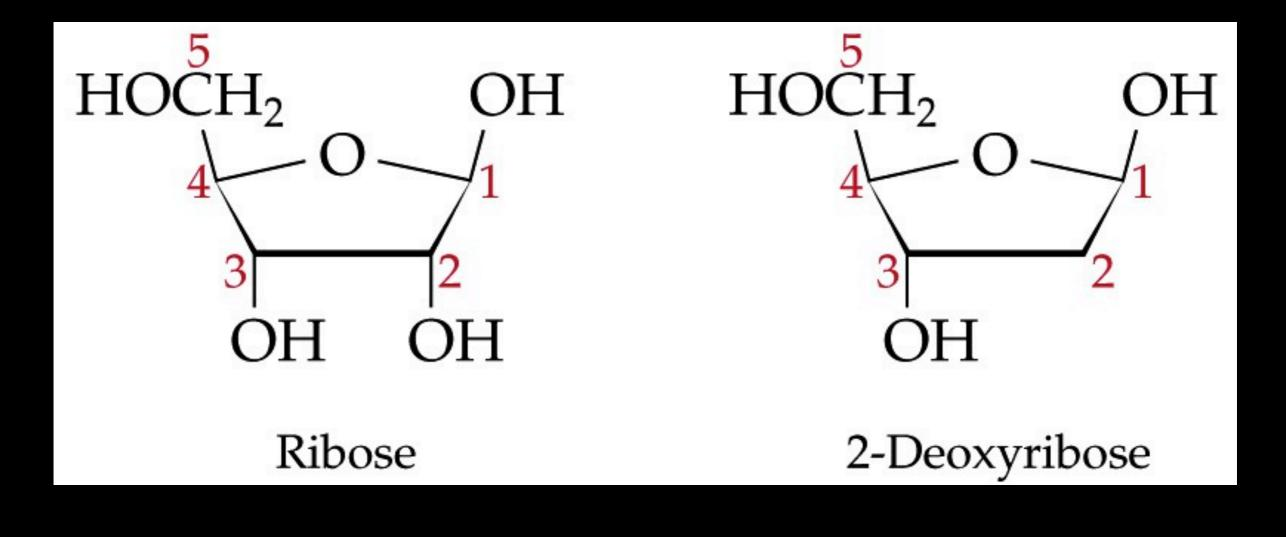


Image by MIT OpenCourseWare.



sugars found in nucleic acids

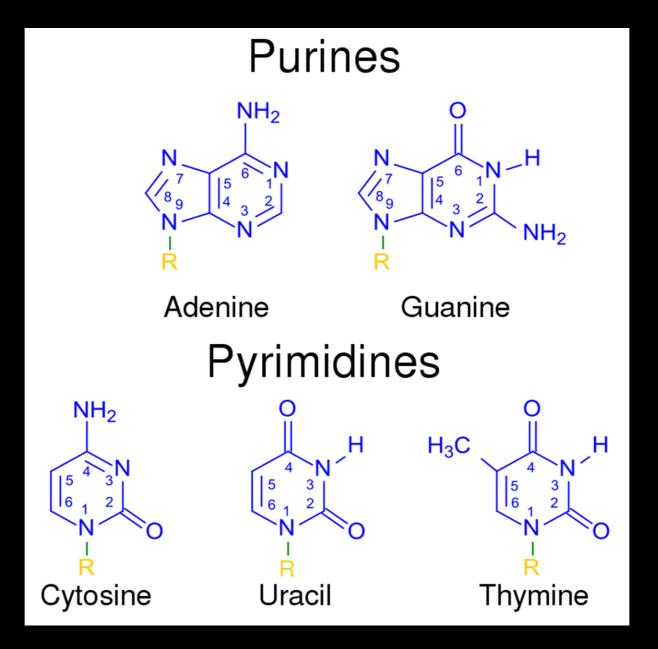
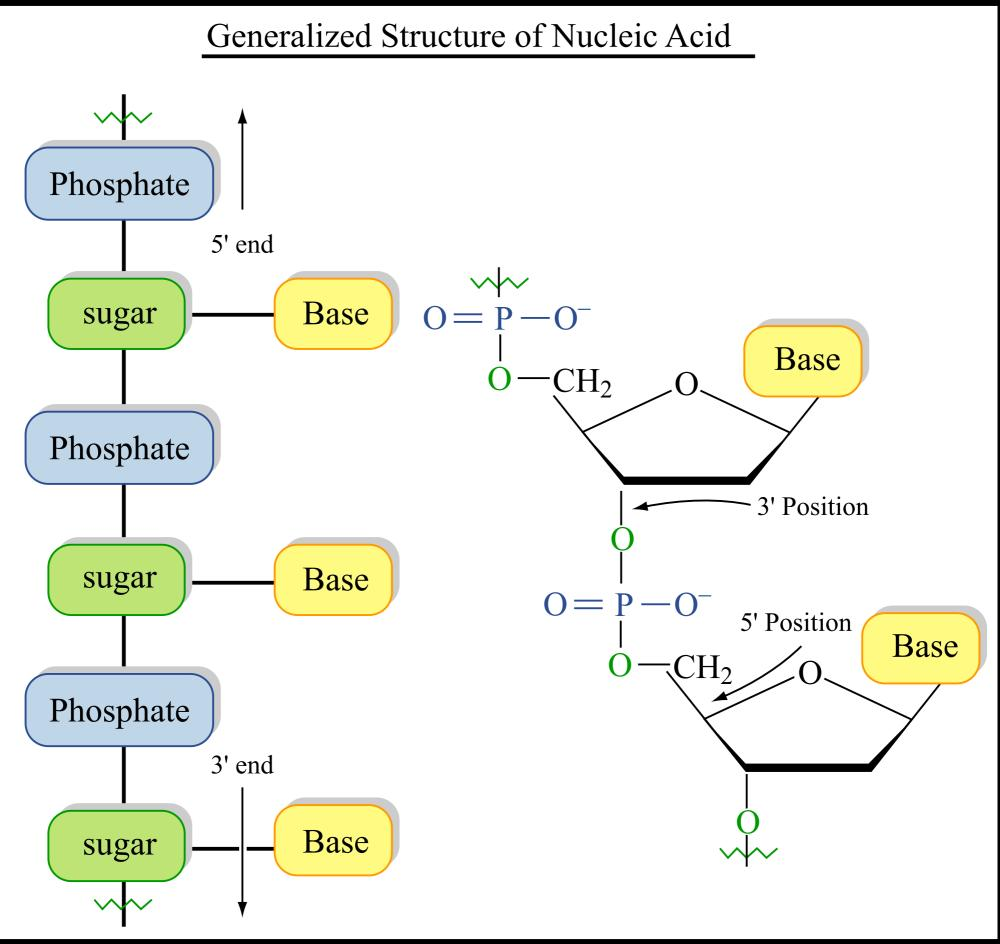
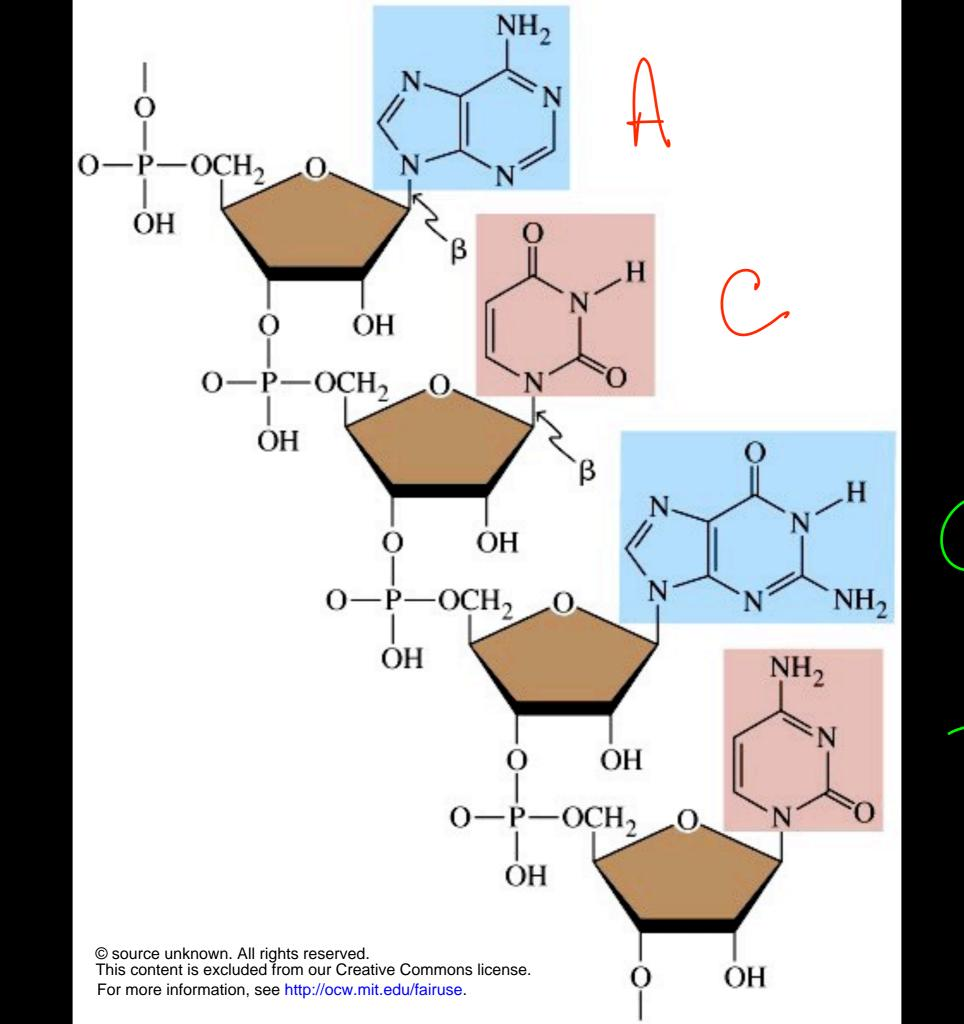


Image: public domain

amines found in nucleic acids





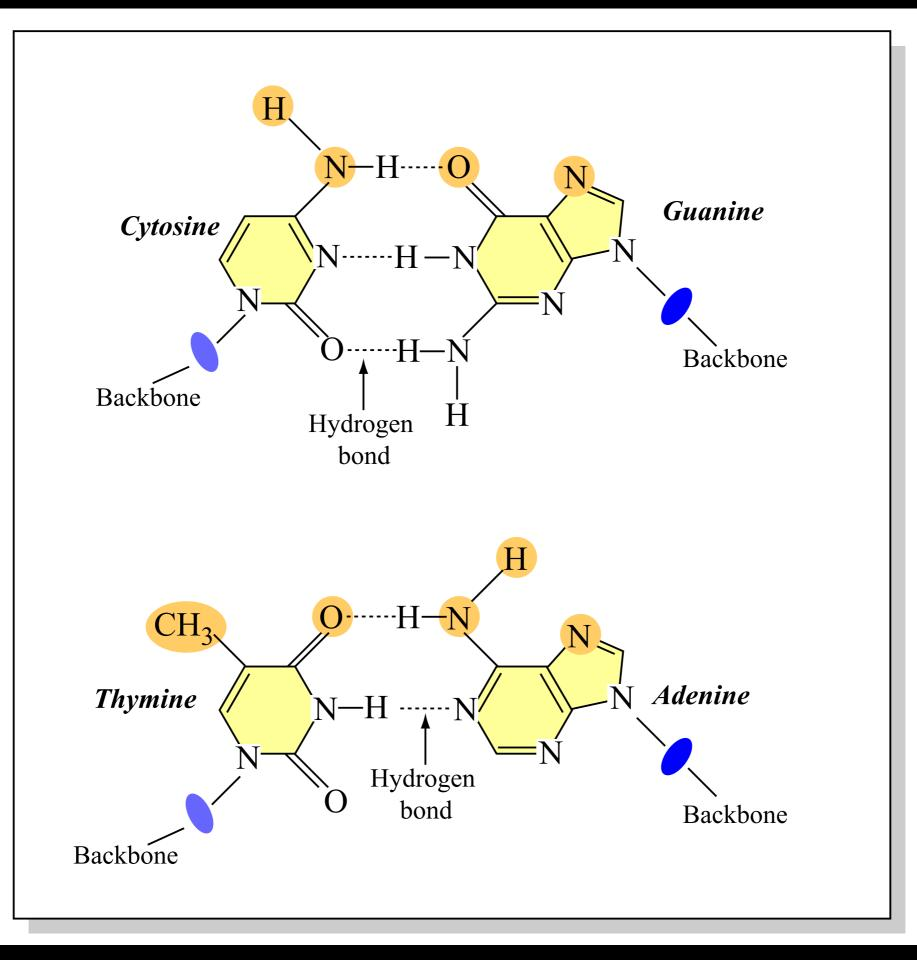


Image by MIT OpenCourseWare.

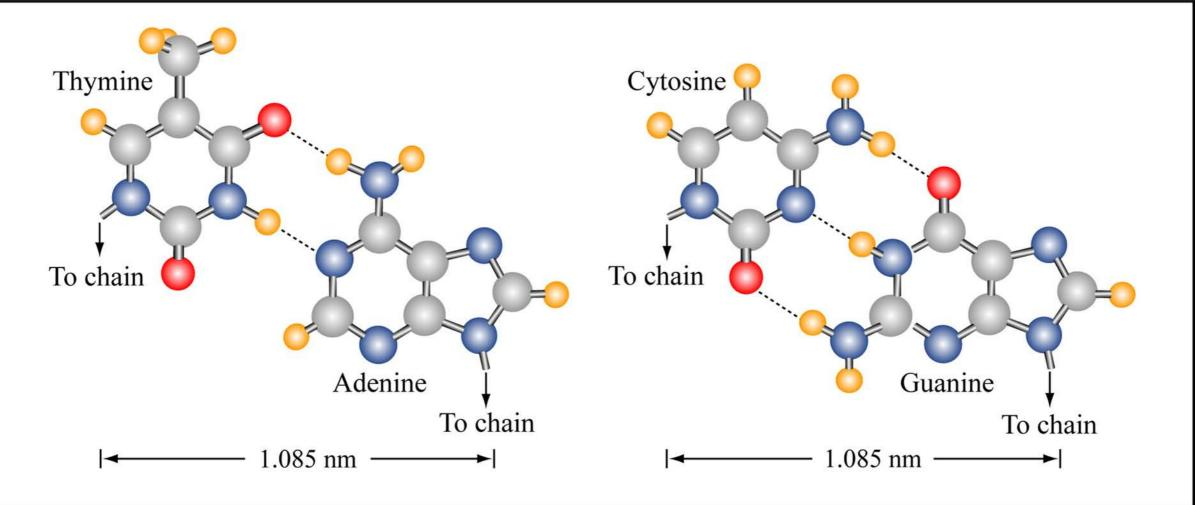
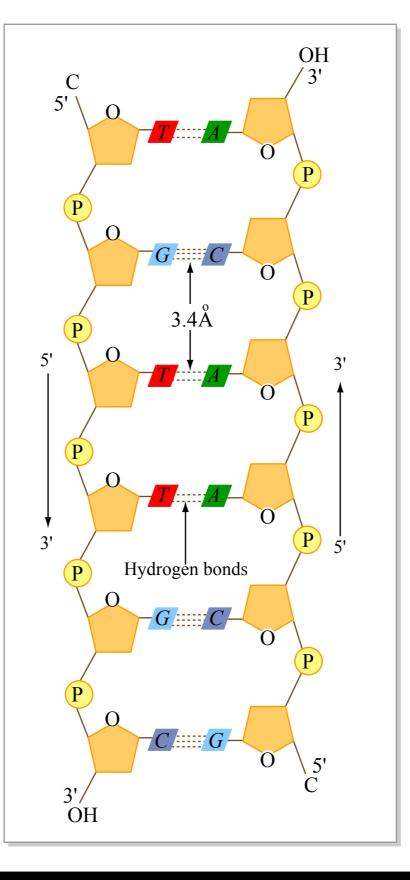


Image by MIT OpenCourseWare.

Sugar - Phosphate Backbone in DNA



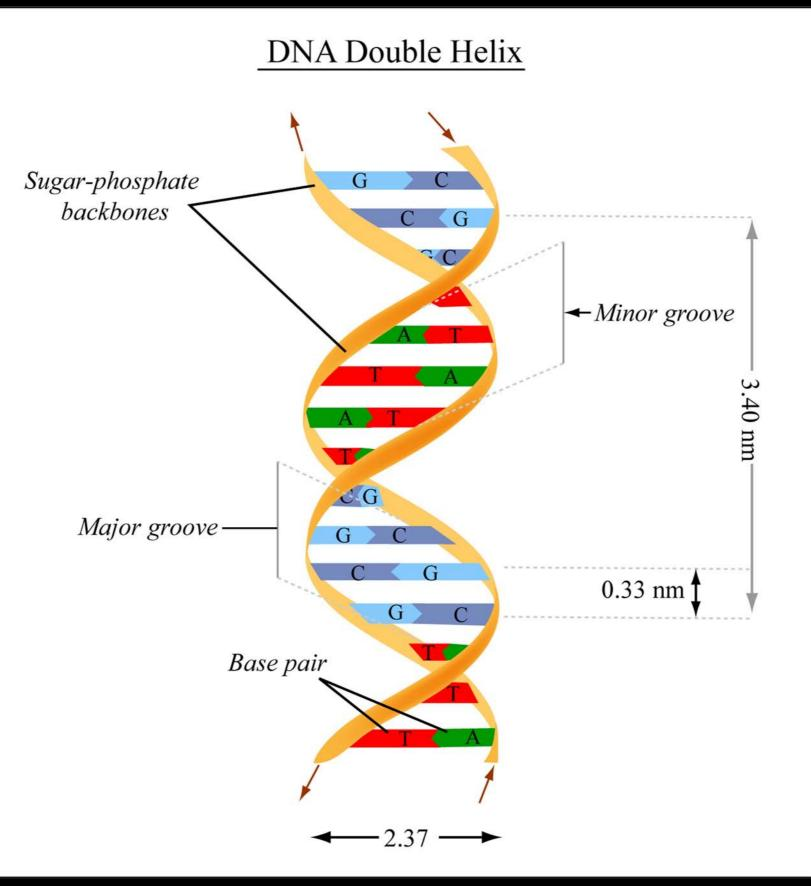
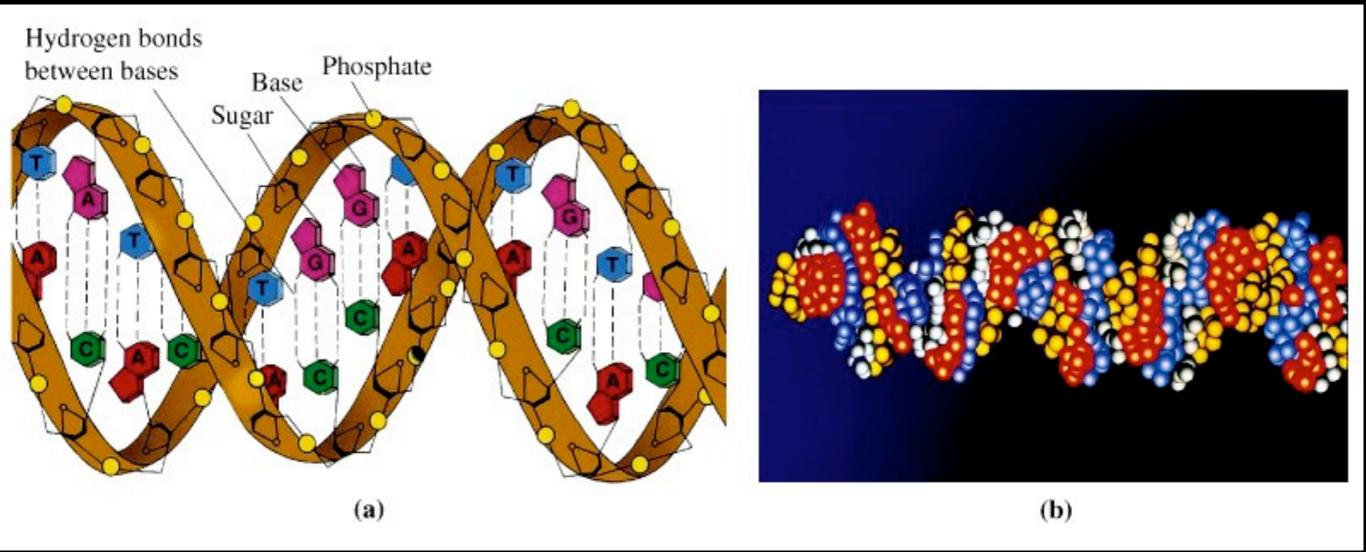
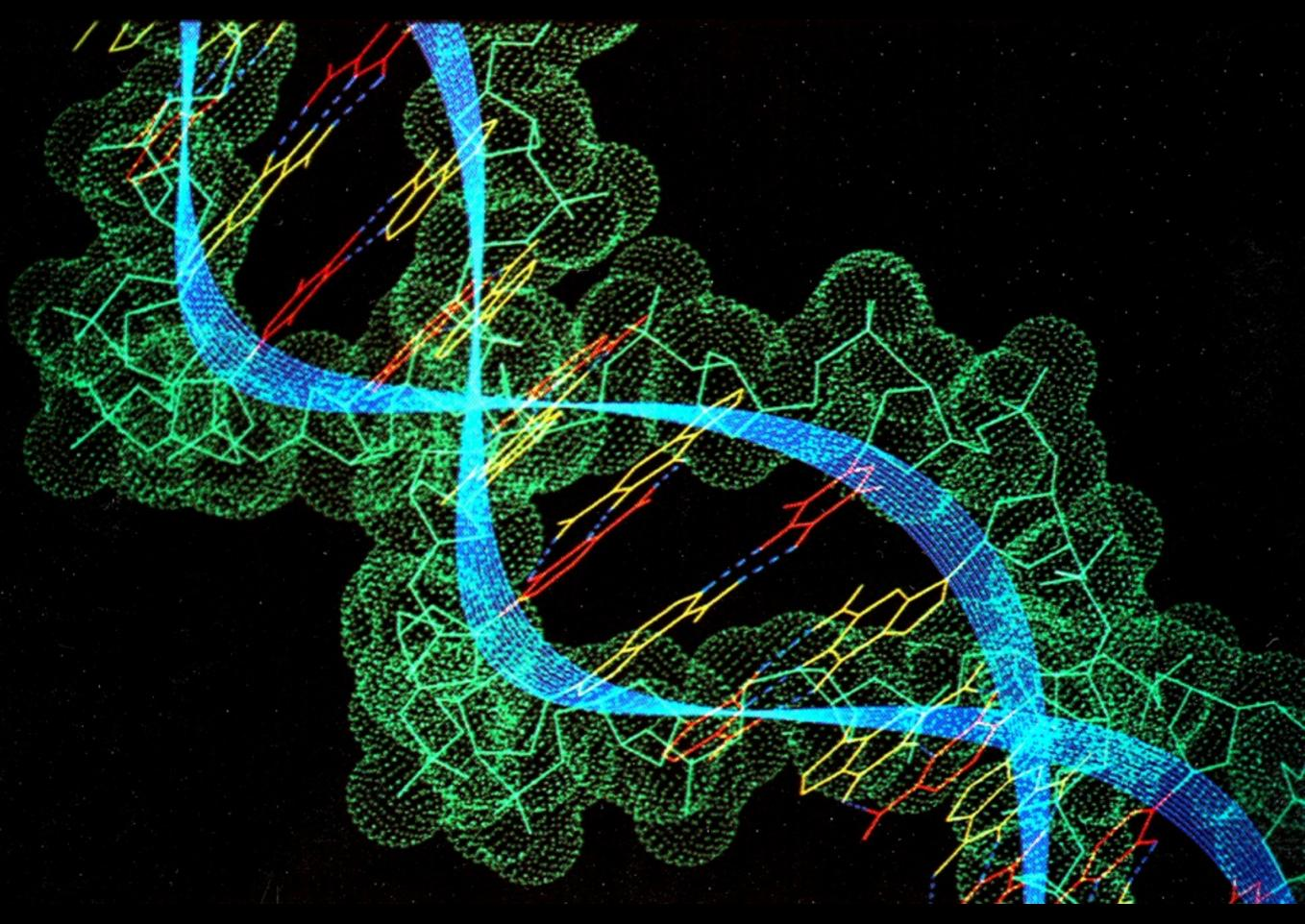


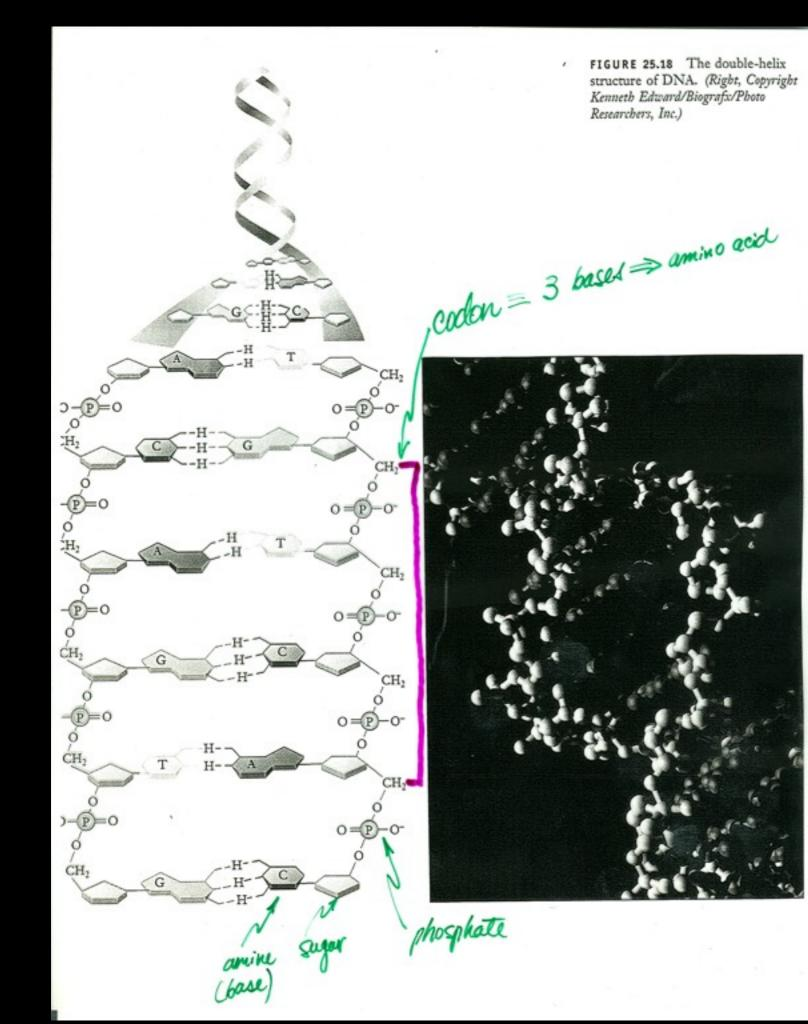
Image by MIT OpenCourseWare.



© source unknown. All rights reserved. This content is excluded from our Creative Commons license. For more information, see http://ocw.mit.edu/fairuse.



© source unknown. All rights reserved. This content is excluded from our Creative Commons license. For more information, see http://ocw.mit.edu/fairuse.




© source unknown. All rights reserved. This content is excluded from our Creative Commons license. For more information, see http://ocw.mit.edu/fairuse.

Oswald Avery

Photo removed due to copyright restrictions. See http://profiles.nlm.nih.gov/CC/A/A/L/P/

Oswald Avery

nucleic acids store and transmit genetic information (1944)



Erwin Chargaff

Chargaff's Rules (1949): ① [A] = [T] ② [C] = [G] ③ [A] + [G] = [C] + [T]

© source unknown. All rights reserved. This content is excluded from our Creative Commons license. For more information, see http://ocw.mit.edu/fairuse.

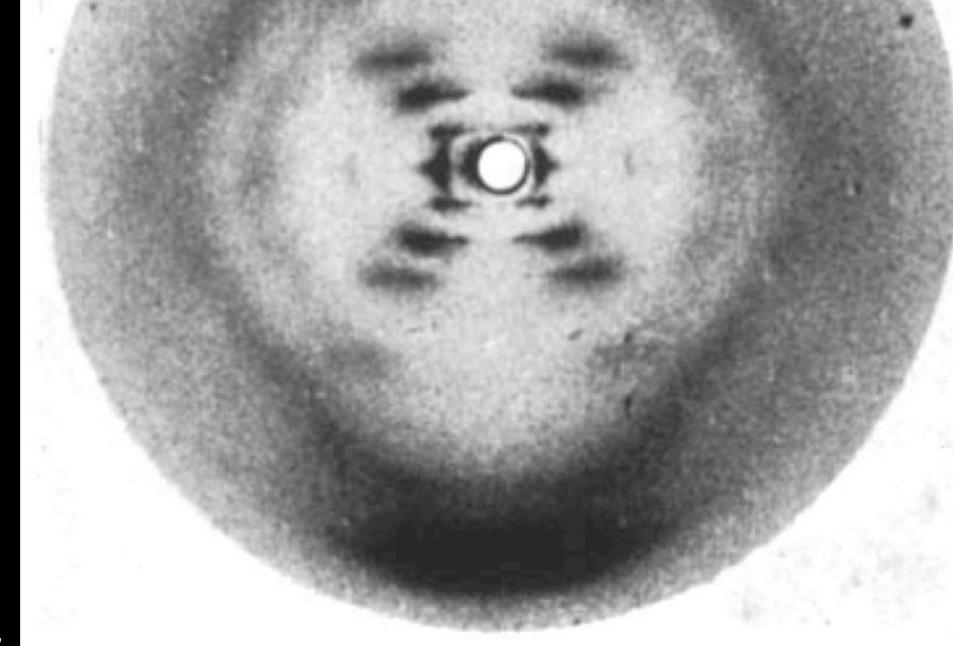
DNA Base Compositions for Various Species

Species	Adenine	Thymine	Guanine	Cytosine
Homo sapiens (human)	31.0	31.5	19.1	18.4
Drosophila melanogaster (fruit fly)	27.3	27.6	22.5	22.5
Zea mays (corn)	25.6	25.3	24.5	24.6
Neurospora crassa (mold)	23.0	23.3	27.1	26.6
Escherichia coli (bacterium)	24.6	24.3	25.5	25.6
Bacillus subtilis (bacterium)	28.4	29.0	21.0	21.6

Note that the percentages of adenine and thymine, and of cytosine and guanine, are consistently similar.

Image by MIT OpenCourseWare.

Rosalind Franklin Pattern No. 51 May, 1952



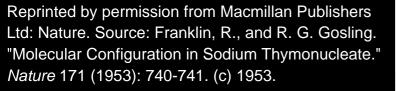
Reprinted by permission from Macmillan Publishers Ltd: Nature. Source: Franklin, R., and R. G. Gosling. "Molecular Configuration in Sodium Thymonucleate." *Nature* 171 (1953): 740-741. (c) 1953.

Sodium deoxyribose nucleate from calf thymus. Structure B

Reprinted by permission from Macmillan Publishers Ltd: Nature. Source: Franklin, R., and R. G. Gosling. "Molecular Configuration in Sodium Thymonucleate." *Nature* 171 (1953): 740-741. (c) 1953.


Sodium deoxyribose nucleate from calf thymus. Structure B

Rosalind Franklin Pattern No. 51 May, 1952



Sodium deoxyribose nucleate from calf thymus. Structure B

Book cover image removed due to copyright restrictions. See Judson, Horace Freeland. *The Eighth Day of Creation: Makers of the Revolution in Biology*. 25th anniversary edition. Woodbury, NY: Cold Spring Harbor Laboratory Press, 1996. ISBN: 9780879694784.



© source unknown. All rights reserved. This content is excluded from our Creative Commons license. For more information, see http://ocw.mit.edu/fairuse.

Image removed due to copyright restrictions. Full scan of p. 737 from Watson and Crick. "Molecular Structure of Nucleic Acids." *Nature* 171 (1953): 737-738. See http://www.nature.com/nature/dna50/watsoncrick.pdf.

A Structure for Deoxyribose Nucleic Acid

WE wish to suggest a structure for the salt of deoxyribose nucleic acid (D.N.A.). This structure has novel features which are of considerable biological interest.

A structure for nucleic acid has already been proposed by Pauling and Corey¹. They kindly made their manuscript available to us in advance of publication. Their model consists of three intertwined chains, with the phosphates near the fibre axis, and the bases on the outside. In our opinion, this structure is unsatisfactory for two reasons: (1) We believe that the material which gives the X-ray diagrams is the salt, not the free acid. Without the acidic hydrogen atoms it is not clear what forces would hold the structure together, especially as the negatively charged phosphates near the axis will repel each other. (2) Some of the van der Waals distances appear to be too small.

Reprinted by permission from Macmillan Publishers Ltd: Nature. Source: Watson, J. D., and F. H. C. Crick. "Molecular Structure of Nucleic Acids." *Nature* 171, no. 4356 (1953): 737-738. (c) 1953.

The previously published X-ray data^{5,6} on deoxyribose nucleic acid are insufficient for a rigorous test of our structure. So far as we can tell, it is roughly compatible with the experimental data, but it must be regarded as unproved until it has been checked against more exact results. Some of these are given in the following communications. We were not aware of the details of the results presented there when we devised our structure, which rests mainly though not entirely on published experimental data and stereochemical arguments.

Reprinted by permission from Macmillan Publishers Ltd: Nature. Source: Watson, J. D., and F. H. C. Crick. "Molecular Structure of Nucleic Acids." *Nature* 171, no. 4356 (1953): 737-738. (c) 1953.

Image removed due to copyright restrictions. Full scan of p. 738 from Watson and Crick. "Molecular Structure of Nucleic Acids." *Nature* 171 (1953): 737-738. See <u>http://www.nature.com/nature/dna50/watsoncrick.pdf</u>.

We are much indebted to Dr. Jerry Donohue for constant advice and criticism, especially on interatomic distances. We have also been stimulated by a knowledge of the general nature of the unpublished experimental results and ideas of Dr. M. H. F. Wilkins, Dr. R. E. Franklin and their co-workers at King's College, London. One of us (J. D. W.) has been aided by a fellowship from the National Foundation for Infantile Paralysis. J. D. WATSON F. H. C. CRICK Medical Research Council Unit for the

Medical Research Council Unit for the Study of the Molecular Structure of Biological Systems, Cavendish Laboratory, Cambridge. April 2.

The Sequence of the Human Genome

J. Craig Venter, 1* Mark D. Adams, 1 Eugene W. Myers, 1 Peter W. Li, 1 Richard J. Mural, 1 Granger G. Sutton,¹ Hamilton O. Smith,¹ Mark Yandell,¹ Cheryl A. Evans,¹ Robert A. Holt,¹ Jeannine D. Gocayne,¹ Peter Amanatides,¹ Richard M. Ballew,¹ Daniel H. Huson,¹ Jennifer Russo Wortman,¹ Qing Zhang,¹ Chinnappa D. Kodira,¹ Xianggun H. Zheng,¹ Lin Chen,¹ Marian Skupski,¹ Gangadharan Subramanian,¹ Paul D. Thomas,¹ Jinghui Zhang,¹ George L. Gabor Miklos,² Catherine Nelson,³ Samuel Broder,¹ Andrew G. Clark,⁴ Joe Nadeau,⁵ Victor A. McKusick,⁶ Norton Zinder,⁷ Arnold J. Levine,⁷ Richard J. Roberts,⁸ Mel Simon,⁹ Carolyn Slayman,¹⁰ Michael Hunkapiller,¹¹ Randall Bolanos,¹ Arthur Delcher,¹ Ian Dew,¹ Daniel Fasulo,¹ Michael Flanigan,¹ Liliana Florea,¹ Aaron Halpern,¹ Sridhar Hannenhalli,¹ Saul Kravitz,¹ Samuel Levy,¹ Clark Mobarry,¹ Knut Reinert,¹ Karin Remington,¹ Jane Abu-Threideh,¹ Ellen Beasley,¹ Kendra Biddick,¹ Vivien Bonazzi,¹ Rhonda Brandon,¹ Michele Cargill,¹ Ishwar Chandramouliswaran,¹ Rosane Charlab,¹ Kabir Chaturvedi,¹ Zuoming Deng,¹ Valentina Di Francesco,¹ Patrick Dunn,¹ Karen Eilbeck,¹ Carlos Evangelista,¹ Andrei E. Gabrielian,¹ Weiniu Gan,¹ Wangmao Ge,¹ Fangcheng Gong,¹ Zhiping Gu,¹ Ping Guan,¹ Thomas J. Heiman,¹ Maureen E. Higgins,¹ Rui-Ru Ji,¹ Zhaoxi Ke,¹ Karen A. Ketchum,¹ Zhongwu Lai,¹ Yiding Lei,¹ Zhenya Li,¹ Jiayin Li,¹ Yong Liang,¹ Xiaoying Lin,¹ Fu Lu,¹ Gennady V. Merkulov,¹ Natalia Milshina,¹ Helen M. Moore,¹ Ashwinikumar K Naik,¹ Vaibhav A, Narayan,¹ Beena Neelam,¹ Deborah Nusskern,¹ Douglas B. Rusch,¹ Steven Salzberg,¹² Wei Shao,¹ Bixiong Shue,¹ Jingtao Sun,¹ Zhen Yuan Wang,¹ Aihui Wang,¹ Xin Wang,¹ Jian Wang,¹ Ming-Hui Wei,¹ Ron Wides,¹³ Chunlin Xiao,¹ Chunhua Yan,¹ Alison Yao,¹ Jane Ye,¹ Ming Zhan, Weiging Zhang,¹ Hongyu Zhang,¹ Qi Zhao,¹ Liansheng Zheng,¹ Fei Zhong,¹ Wenyan Zhong,¹ Shiaoping C. Zhu,¹ Shaying Zhao,¹² Dennis Gilbert,¹ Suzanna Baumhueter,¹ Gene Spier,¹ Christine Carter,¹ Anibal Cravchik,¹ Trevor Woodage,¹ Feroze Ali,¹ Huijin An,¹ Aderonke Awe,¹ Danita Baldwin,¹ Holly Baden,¹ Mary Barnstead,¹ Ian Barrow,¹ Karen Beeson,¹ Dana Busam,¹ Amy Carver,¹ Angela Center,¹ Ming Lai Cheng,¹ Liz Curry,¹ Steve Danaher,¹ Lionel Davenport,¹ Raymond Desilets,¹ Susanne Dietz,¹ Kristina Dodson,¹ Lisa Doup,¹ Steven Ferriera,¹ Neha Garg,¹ Andres Gluecksmann,¹ Brit Hart,¹ Jason Haynes,¹ Charles Haynes,¹ Cheryl Heiner,¹ Suzanne Hladun,¹ Damon Hostin,¹ Jarrett Houck,¹ Timothy Howland,¹ Chinyere Ibegwam,¹ Jeffery Johnson,¹ Francis Kalush,¹ Lesley Kline,¹ Shashi Koduru,¹ Amy Love,¹ Felecia Mann,¹ David May,¹ Steven McCawley,¹ Tina McIntosh,¹ Ivy McMullen,¹ Mee Moy,¹ Linda Moy,¹ Brian Murphy,¹ Keith Nelson,¹ Cynthia Pfannkoch,¹ Eric Pratts,¹ Vinita Puri,¹ Hina Qureshi,¹ Matthew Reardon,¹ Robert Rodriguez,¹ Yu-Hui Rogers,¹ Deanna Romblad,¹ Bob Ruhfel,¹ Richard Scott,¹ Cynthia Sitter,¹ Michelle Smallwood,¹ Erin Stewart,¹ Renee Strong,¹ Ellen Suh,¹ Reginald Thomas,¹ Ni Ni Tint,¹ Sukyee Tse,¹ Claire Vech,¹ Gary Wang,¹ Jeremy Wetter,¹ Sherita Williams,¹ Monica Williams,¹ Sandra Windsor,¹ Emily Winn-Deen,¹ Keriellen Wolfe,¹ Jayshree Zaveri,¹ Karena Zaveri,¹ Josep F. Abril, ¹⁴ Roderic Guigó, ¹⁴ Michael J. Campbell, ¹ Kimmen V. Sjolander, ¹ Brian Karlak, ¹ Anish Kejariwal,¹ Huaiyu Mi,¹ Betty Lazareva,¹ Thomas Hatton,¹ Apurva Narechania,¹ Karen Diemer,¹ Anushya Muruganujan,¹ Nan Guo,¹ Shinji Sato,¹ Vineet Bafna,¹ Sorin Istrail,¹ Ross Lippert,¹ Russell Schwartz,¹ Brian Walenz,¹ Shibu Yooseph,¹ David Allen,¹ Anand Basu,¹ James Baxendale,¹ Louis Blick,¹ Marcelo Caminha,¹ John Carnes-Stine,¹ Parris Caulk,¹ Yen-Hui Chiang,¹ My Coyne,¹ Carl Dahlke,¹ Anne Deslattes Mays,¹ Maria Dombroski,¹ Michael Donnelly,¹ Dale Ely,¹ Shiva Esparham,¹ Carl Fosler,¹ Harold Gire,¹ Stephen Glanowski,¹ Kenneth Glasser,¹ Anna Glodek,¹ Mark Gorokhov,¹ Ken Graham,¹ Barry Gropman,¹ Michael Harris,¹ Jeremy Heil,¹ Scott Henderson,¹ Jeffrey Hoover,¹ Donald Jennings,¹ Catherine Jordan,¹ James Jordan,¹ John Kasha,¹ Leonid Kagan,¹ Cheryl Kraft,¹ Alexander Levitsky,¹ Mark Lewis,¹ Xiangjun Liu,¹ John Lopez,¹ Daniel Ma,¹ William Majoros,¹ Joe McDaniel,¹ Sean Murphy,¹ Matthew Newman,¹ Trung Nguyen,¹ Ngoc Nguyen,¹ Marc Nodell,¹ Sue Pan,¹ Jim Peck,¹ Marshall Peterson,¹ William Rowe,¹ Robert Sanders,¹ John Scott,¹ Michael Simpson,¹ Thomas Smith,¹ Arlan Sprague,¹ Timothy Stockwell,¹ Russell Turner,¹ Eli Venter,¹ Mei Wang,¹ Meiyuan Wen,¹ David Wu,¹ Mitchell Wu,¹ Ashley Xia,¹ Ali Zandieh,¹ Xiaohong Zhu¹

It has not escaped our notice that the specific pairing we have postulated immediately suggests a possible copying mechanism for the genetic material.

Reprinted by permission from Macmillan Publishers Ltd: Nature. Source: Watson, J. D., and F. H. C. Crick. "Molecular Structure of Nucleic Acids." *Nature* 171, no. 4356 (1953): 737-738. (c) 1953.

Stockholm, December 10, 1962

tson

Wilkins

© source unknown. All rights reserved. This content is excluded from our Commons license. For more information, see http://ocw.mit.edu/fairuse.

Crick

nc

Creative

Book cover image removed due to copyright restrictions. See Maddox, Brenda. *Rosalind Franklin: The Dark Lady of DNA*. New York, NY: HarperCollins, 2002. ISBN: 9780060184070. Book cover image removed due to copyright restrictions. See Watson, James D. *The Double Helix: A Personal Account of the Discovery of the Structure of DNA*. New York, NY: Touchstone/Simon & Schuster, 2001 (original publication 1968). ISBN: 9780743216302.




image: Rosalind Franklin on vacation in France

music: "The Twist" Hank Ballard

© Vittorio Luzzati. All rights reserved. This content is excluded from our Creative Commons license. For more information, see http://ocw.mit.edu/fairuse.

MIT OpenCourseWare http://ocw.mit.edu

3.091SC Introduction to Solid State Chemistry Fall 2009

For information about citing these materials or our Terms of Use, visit: http://ocw.mit.edu/terms.