





Handcrafting Textile Sensors from Scratch







Hannah Perner-Wilson

Conductive Materials

low resistance

Conductive fabrics

Stretch conductive fabric - Silver plated Nylon Soft and Safe shielding fabric - cotton, bamboo, silver Nickel and copper plated ripstop fabrics



Conductive threads

117/17 2ply silver plated Nylon 234/34 4ply silver plated Nylon







Metal accessories

Beads

Snaps

Fasteners





Photos top, 2nd row left, 3rd row left and center © source unknown All rights reserved. This content is excluded from our Creative Commons license. For more information, see http://ocw.mit.edu/fairuse.

Resistive Materials high resistance

Resistive thread 66 Yarn 22+3ply 110 PET

Resistive yarn

Schoeller - Polyester and Inox steel fiber

Anti-static materials

Velostat/Linqstat - Carbon impregnated Polyethylene film Antistatic foam









Top and bottom row photos © source unknown. All rights reserved. This content is excluded from our Creative Commons license. For more information, see http://ocw.mit.edu/fairuse.

Non-Conductive Materials isolating

Neoprene

Felt, Foam

Fusible Interfacing -"Iron-on"

Anti-fray, Fabric glue, Nail varnish









Tools and Techniques

- Sewing
- Knitting
- Crochet
- Felting
- Circular knitting machine
- Spool knitter
- Needle felting tools
- Hole maker
- Iron
- Multimeter
- LilyPad Arduino
- Battery and holder, LEDs


























Knitting drawing © source unknown. All rights reserved. This content is excluded from our Creative Commons license. For more information, see http://ocw.mit.edu/fairuse.

Fabric Sensors

- Fabric Button
- Conductive Thread Pressure Sensor
- Neoprene Bend Sensor
- Pressure Sensor Matrix
- Fabric Tilt Sensor
- Fabric Potentiometer
- Crochet Potentiometer
- Stroke Sensor
- Knit Stretch Sensors
- Knit Touchpad

Fabric Button



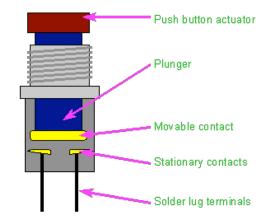
Fabric Button vs. Push Buttons








Push Button Switch (Normally Open)



Push button and switch photos (top right) © Focus Technology Co., Ltd. Push button schematic drawing © source unknown. All rights reserved. This content is excluded from our Creative Commons license. For more information, see http://ocw.mit.edu/fairuse.

Fabric Button







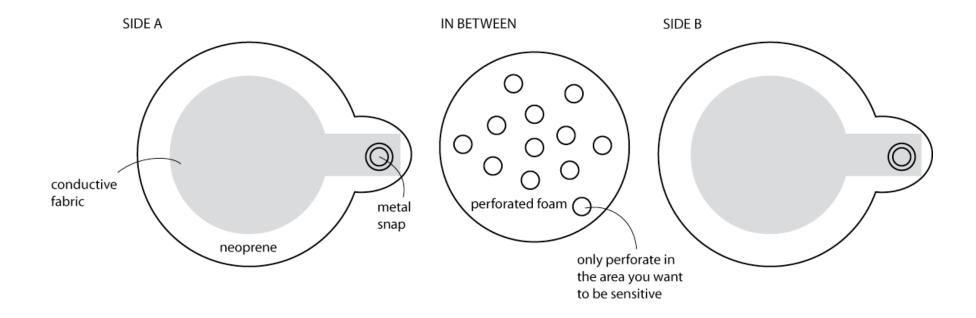



- Neoprene
- •Stretch conductive fabric
- Fusible interfacing
- Foam






Fabric Button





Conductive Thread Pressure Sensor




Conductive Thread Pressure Sensor vs. Force Sensitive Resistor (FSR)







Conductive Thread Pressure Sensor








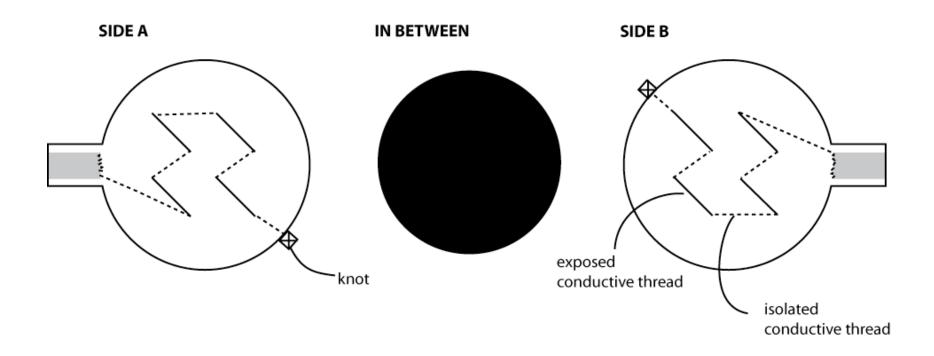


- Neoprene
- Conductive thread
- Stretch conductive fabric
- Fusible interfacing
- Velostat






Conductive Thread Pressure Sensor






Neoprene Bend Sensor



Neoprene Bend Sensor vs. Commercial Flex Sensors







Commercial flex sensor photos © source unknown. All rights reserved. This content is excluded from our Creative Commons license. For more information, see http://ocw.mit.edu/fairuse.

Neoprene Bend Sensor







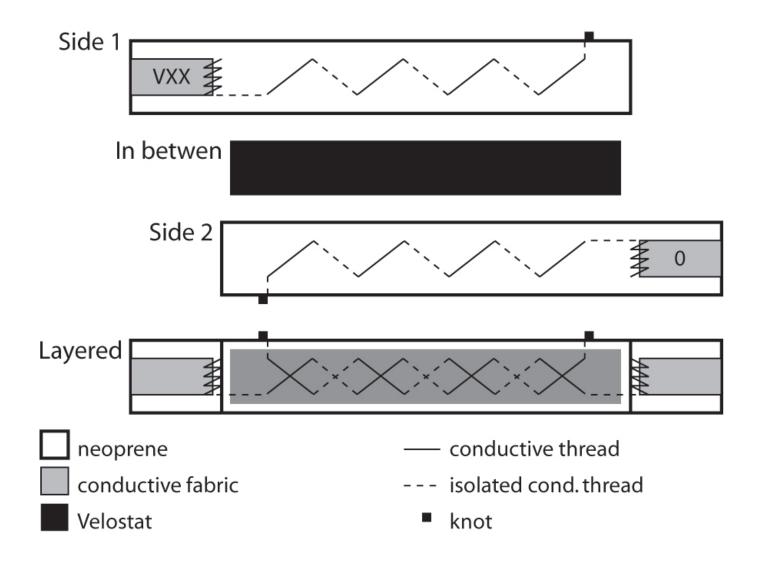



- Neoprene
- Conductive thread
- Stretch conductive fabric
- Fusible interfacing
- Velostat






Neoprene Bend Sensor








Pressure Sensor Matrix




Pressure Sensor Matrix







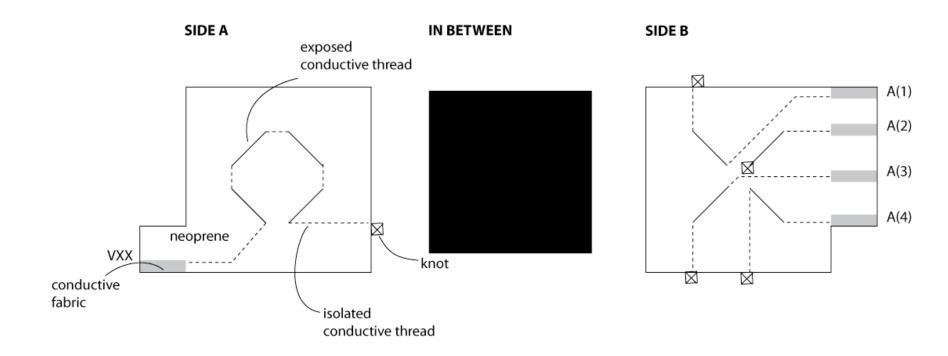



- Neoprene
- Conductive thread
- Stretch conductive fabric
- Fusible interfacing
- Velostat





Pressure Sensor Matrix



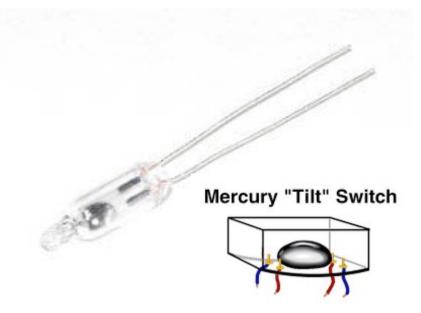


Fabric Tilt Sensor



Fabric Tilt Sensor vs. Tilt Switch





Mercury tilt switch photo and diagram (right) © source unknown. All rights reserved. This content is excluded from our Creative Commons license. For more information, see http://ocw.mit.edu/fairuse.

Fabric Tilt Sensor







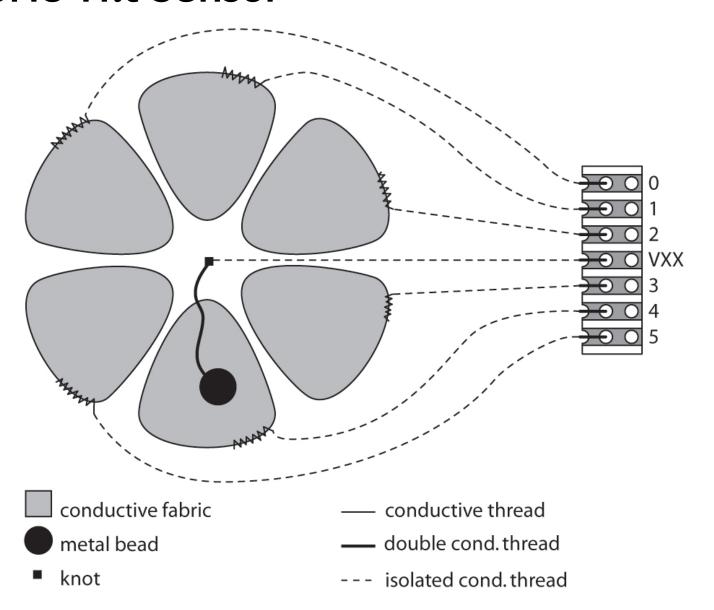


- Neoprene
- Stretch conductive fabric
- Conductive thread
- Metal bead
- Stretchy fabric glue





Fabric Tilt Sensor






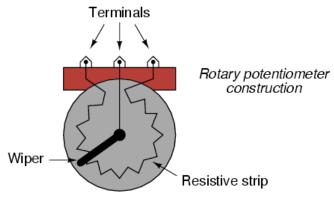
Fabric Potentiometer



Fabric Potentiometer vs. Pot








Top right photo from Wikipedia © Wikipedia User: lainf. License CC BY-SA. All rights reserved. This content is excluded from our Creative Commons license. For more information, see http://ocw.mit.edu/fairuse.

Lower right diagram courtesy of Tony R. Kuphaldt / All About Circuits.

Fabric Potentiometer







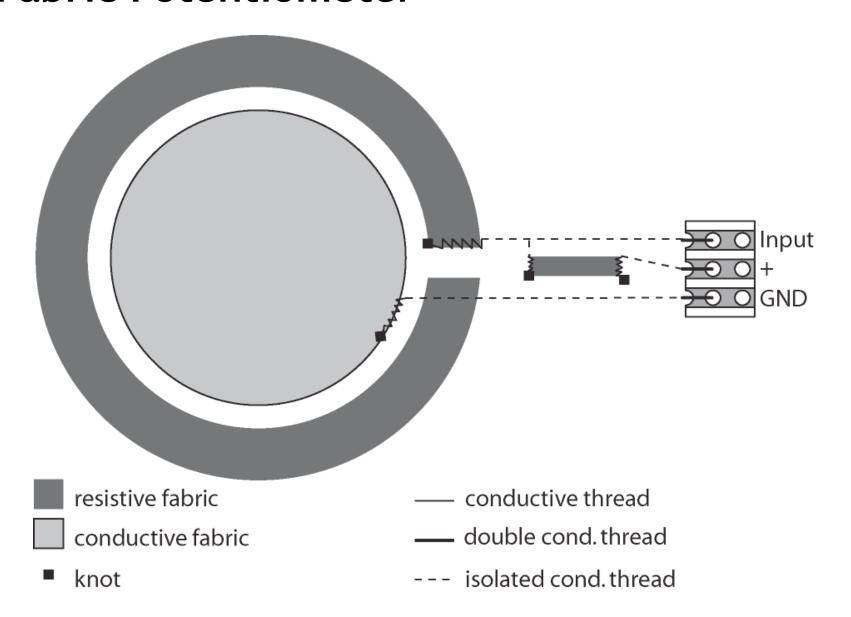


- Neoprene
- Conductive thread
- Stretch conductive fabric
- Resistive fabric
- Fusible interfacing





Fabric Potentiometer





Crochet Potentiometer



Crochet Potentiometer










- Resistive yarn
- Regular yarn
- Conductive thread
- Metal bead








Stroke Sensor



Stroke Sensor







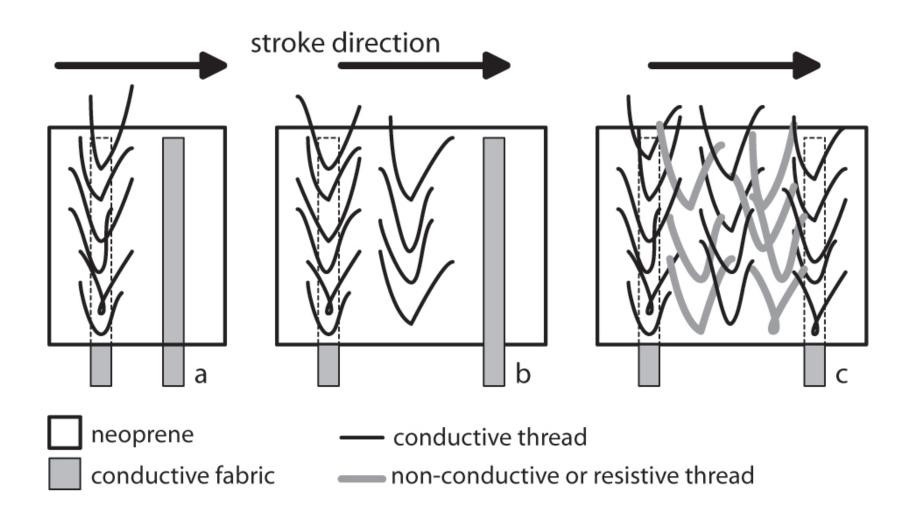


- Neoprene
- Conductive thread
- Resistive thread
- Conductive fabric
- Fusible interfacing






Stroke Sensor






Knit Stretch Sensors



Knit Stretch Sensor vs. Commercial Stretch Sensor






Commercial stretch sensor photo © Electronix Express. All rights reserved. This content is excluded from our Creative Commons license. For more information, see http://ocw.mit.edu/fairuse.

Knit Stretch Sensor







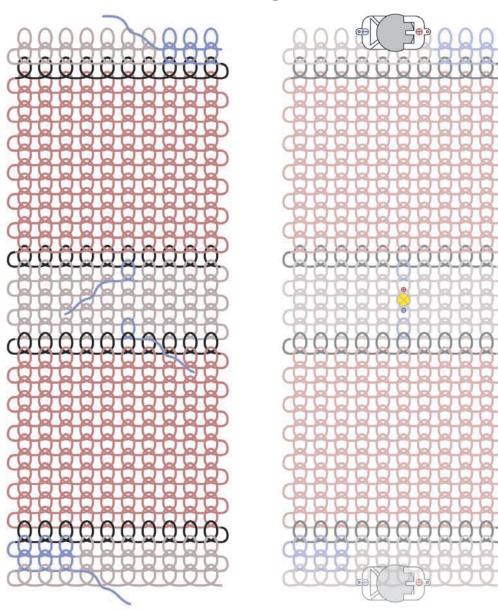


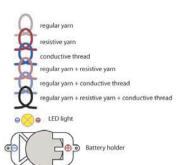





- Resistive yarn
- •Regular yarn


Knit Stretch Sensing Bracelet








Knit Touchpad



Knit Touchpad vs. Laptop Touchpad







Knit Touchpad










- Antistatic knit glove
- Conductive fabric



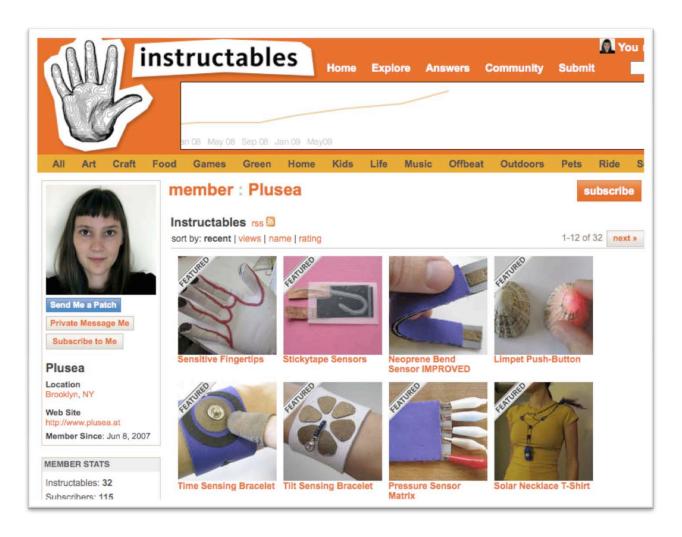




More tools, more techniques, more sensors...



www.instructables.com/member/Plusea



Courtesy of Instructables. Used with permission.

www.KOBAKANT.at/DIY



EXAMPLE PROJECTS WORKSHOPS

ACTUATORS
CIRCUITS
COMMUNICATION
CONNECTIONS
POWER
SENSORS
TRACES

CONDUCTIVE MATERIALS NON-CONDUCTIVE MATERIALS

TECHNIQUES

TOOLS

>> SENSORS BEAD TILT SENSOR CONSTRUCTED STRETCH SENSORS CROCHET PRESSURE SENSOR CROCHET TILT POTENTIOMETER FABRIC BEND SENSOR **FABRIC BUTTON** FABRIC POTENTIOMETER FABRIC PRESSURE SENSOR FABRIC STRETCH SENSORS KNIT CONTACT SWITCH KNIT TOUCHPAD KNITED STRETCH SENSORS PAINTED STRETCH SENSOR PRESSURE SENSOR MATRIX SIMPLE FABRIC PRESSURE SENSORS CTICKYTADE CENCODO

SENSORS

Sensors

CROCHET PRESSURE SENSOR



Here is the crochet pressure sensor.

The main principle is same as regular pressure sensor. Instead of conductive fabric or thread, I used conductive yarn from Schoeller, Nm 50/2 60/40 Pes/Inox @ Euros 65.00/kg (25,000 metres/kg). Since this yarn is very thin, it is mixed with normal yarn and crochet, which is what you can see [...]

Sensors

CROCHET TILT POTENTIOMETER



Combination of tilt sensing and potentiometer using regular wool and conductive wool from Schoeller.

Sewable LED Light **Sensor or Switch** interrups the flow of electricity **Battery Holder**

Positive Power

Negative Ground MIT OpenCourseWare http://ocw.mit.edu

MAS.962 Special Topics: New Textiles

Spring 2010

For information about citing these materials or our Terms of Use, visit: http://ocw.mit.edu/terms.